

MADE IN GERMANY

MITUTOYO MODULAR FIXTURING SYSTEMS

PRECISION WITH A PASSION





Industrial inspection and quality control rely on precision measuring machines and precision fixturing alike. Reliable and repeatable fixture set-up is a basic requirement for successful and accurate measurement. Therefore, fixturing is as important a part of proper quality control as the choice of a suitable CMM, form measuring machine or vision measurement system.

Mitutoyo fixture equipment is designed and manufactured with uncompromising precision in mind. Additionally, universality, flexibility, repeatability and efficiency are essential aspects for choosing Mitutoyo fixturing systems. Quintessentially, our products are the result of over 40 years of experience in fixture system development.

eco-fix and eco-fix^{plus} are modular fixturing systems for coordinate measuring machines and form measuring machines. The product lines' components can be set up on a wide choice of base plates. The Mitutoyo pallet receiver system secures highest efficiency for manual CMM loading. Even large structures can be covered by building frames with the multiflex^{profile} elements. The adjustable vari-fix columns allow free and unrestricted workpiece orientation in any desired set-up position

opti-fix was especially developed for optical measuring systems. ecofix and opti-fix components can be combined by using adapters, additionally increasing performance and flexibility.


Mitutoyo fixtures set the industrial standard for repeatable and efficient fixturing. The powerful simplicity of our pallet receiver system facilitates the execution of more measurements per shift than any other brand – without impairing the accuracy.

Mitutoyo fixture systems are the result of our long-standing experience and constant enhancement in fixturing technology.

This is our way to reward our customers' trust in Mitutoyo products.

Mitutoyo fixtures: For measurably better results.

Discover the Mitutoyo online styli catalogue





Styli components fromMitutoyo: Add the touch of perfection.

The Mitutoyo product line includes over 1000 stylus components plus highly specialized equipment to provide the best possible solution to your specific measurement needs with a sophisticated sense of touch.

- Precise filtering for fast product access
- Product visualization
- Product description
- Downloadable PDF Drawing
- Competitor cross reference search

Discover the Mitutoyo online fixture system catalogue





Mitutoyo fixtures: For measurably better results.

Our CMM fixturing product lines eco-fix, eco-fixplus and the multiflexprofile series ensure that from small and light to large and heavy workpieces, everything can be fixtured and measured with ease.

- Filtering function for fast product access
- Product visualization
- Product description
- Drawing

CONTENTS

PAGE	ITEM
2-3	Introduction
4-5	Contents
6-9	CMM fixturing Product lines
10-11	Basics of fixturing for CMM measurement
	nponents for CMM Measurement – Explanation
12-13	Base components - Base plates
14-15	Base components - Profile frame systems
16-17	Base components - eco-fix rail system
18-23	Base components - Profile connectors and other profile related components
24-29	Build-up components
30-31	Positioning and stopper components
32-33	Clamping components
Fixture Syste	
32-33	Fixture system guide
CMM Fixturin	
36-46	eco-fix kits
47	eco-fix rail kit
48-53	eco-fix ^{plus} kits
	receiver system PRS
54-55	eco-fix pallet receiver system
56-58	eco-fix pallet receiver system kits
58-59	eco-fix pallet receiver system RFID recognition kit
60-63	Pallet system racks
23	eco-load MiStar duo loading station
	t Loading Stations for CMM MPS
64-67	MPS System
FixtureBuilde	r Software for eco-fix
68-69	FixtureBuilder software for eco-fix
FMI Fixturing	Kits
70-71	eco-fix FMI kits
eco-fix and e	co-fix ^{plus} Extension Sets
72-75	eco-fix and eco-fix ^{plus} extension sets
eco-fix and e	co-fix ^{plus} Components
76-77	Base components - Base plates and accessories
78-79	Base components - Base profiles
80-81	Base components - eco-fix rail components
82-84	Base components - Attachable bases for build-up module connection
85	Base components – Profile connectors
86-87	Base components – Accessories for multiflex profile
88	Base components – Accessories for the pallet receiver system PRS
89-93	Special base plates for Mitutoyo CMM
94-101	Build-up components
102-107	Positioning components
108-112	Clamping components
113 114-115	Adapters eco-fix screws and tools

Fixturing Components for Optical Measurement - Explanation

116-117	opti-fix introduction
118-119	Base components – Base plates and profiles
120-121	Base components - connectors and fasteners
122-123	Build-up components
124-125	Positioning components
126-127	Clamping components


opti-fix Fixturing Kits for Optical Measurement

128-137 **Optical Measurement Fixturing Kits**

opti-fix Components

138-141	Base components
142-145	Build-up components
146-149	Positioning components
150-153	Clamping components

154 155 Adapters opti-fix screws and tools





Product Lines

Mitutoyo modular fixturing series **eco-fix** and **eco-fix**^{plus} are fast and affordable solutions to get workpieces clamped on the coordinate measuring machine. In just a few minutes, your fixture is ready for measurement. Therefore, **eco-fix** and **eco-fix**^{plus} are attractive alternatives to customised jigs.

These modular clamping systems for CMM allow relaxed working in many ways. Systematical design, keeping an eye on the essential: **eco-fix** and **eco-fix** concentrate on accomplishing nearly every

clamping task in a likewise constant performance optimising way. Applications in aerospace, automotive, electronics or medical industry are suited with a full solution. Logically assignable elements in an uncomplicated and user-friendly design build-up on the base plate equipped only with threads.

The results are systematic efficiency at compelling profitability and considerably reduced costs at enormous versatility.

eco-fix

Hard-anodized aluminium components for small to midsize and -weight workpieces guarantee an outstanding durability and resistibility. The **eco-fix** line features M6 threading.



Receiver bracket



Joint



Column

eco-fix^{plus}

Stainless steel components for midsize to large and heavy workpieces – long-lasting operation even under rough conditions. M6 threading. **eco-fix** plus benefits from our decade long experiences with eco-fix and repro-fix, its direct predecessor, combining the best of both product lines.

eco-fix and **eco-fix** are combinable and expandable as required, increasing the economic benefit compared to other clamping systems.



Receiver bracket



Spring loaded contact point



Adjustable positioning pin

With our fixturing ranges, it's easy to document your repeatable fixture set-up for reduced variation:

• Part numbers featured on all elements for easy identification of the components.









• Alpha numeric grid pattern on all base plates for simplified positioning and relocation of elements.



• Mitutoyo clamping systems feature positioning components made from hardened steel for long last.





Product Lines

Reproducible structure

The reproducible structure enables the workpiece to be positioned in the same spatial position for repeated measurements.

Consistently compatible

With a range of system components that has been constantly improved over the years, a wide variety of clampings can be implemented: from the watch case to the vehicle body. The basic grid and assembly principle always remain the same. In this way, all components are used consistently. A convincing concept: for recurring measuring tasks and for the one-off fixing of parts!

Practice-oriented and economical

The eco-fix and eco-fix plus clamping systems were specially developed for coordinate measuring technology. During development, the focus was on fundamental properties:

- universal system
- logical concept
- highly economical
- reproducible set-up
- high rigidity
- high strength
- easy handling
- flexible application

Optimal accessibility

The linear structure and the direct screw connection of the construction components ensure maximum stability with optimum accessibility to the test part.

Reduced costs

The high flexibility of the Mitutoyo fixturing system enables a material-saving construction. This advantage is reflected in the economy: reduced costs and small storage volume.


Universal set-up


The receiving elements are screwed directly onto the base. The use of bolts and brackets as central components has proven itself in practice. With them, the support and clamping points can be reached very quickly and straightforward, because both the angle position and the height and overhang of the straps are infinitely adjustable. The design is not only material-saving and therefore inexpensive, but also very slim, which is reflected in good accessibility to the workpiece. The components used to build the receiving columns guarantee excellent stability. The direct screwing of the components, both to the base and to each other, contributes to this. It also makes the system easier to use, since no assembly aids are required.

- Fits all CMM brands
- Build your individual fixture in only 20 minutes!
- Fast & affordable
- Easy adaption to product changes
- Purchase one kit for each workpiece

Mitutoyo's fixturing systems for improved reproducibility and accuracy of inspection!































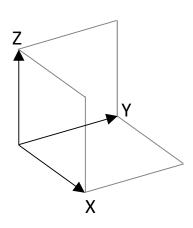
The basics of fixturing

In metrology, a distinction is made between 2 types of coordinate systems:

Machine coordinate system Workpiece coordinate system

Both consist of 3 levels (Cartesian coordinate system): XY, YZ and XZ plane.

Three mutually perpendicular reference surfaces of a workpiece, each of which has three, two or one reference points for alignment, are defined as a reference system.





3-2-1 fixturing principle:

Based on the 3 planes, as defined above, the so-called **3-2-1 principle** is used, which applies to both clamping and alignment of the workpiece.

Example:

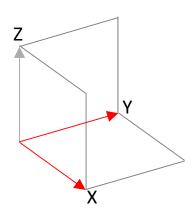
3 contact points in the **Z-Axis** (XY-plane)


2 contact points in the X-Axis (YZ-plane)

1 contact point in the Y-Axis (XZ-plane)

3-2-1 fixturing principle:

3 contact points in the **Z-Axis** (XY-plane)





Our positioning and support components offer multiple plane workpiece support.



Backstopper 3 plane support X, Y and Z



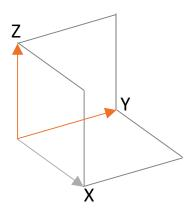
Stopper
2 plane support
X or Y and Z



Flat top1 plane support

3-2-1 fixturing principle:

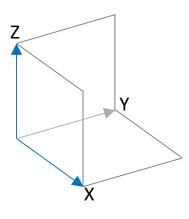
2 contact points in the X-Axis (YZ-plane)





3-2-1 fixturing principle:

1 contact point in the Y-Axis (YZ-plane)







Base Components - Base Plates

Successful fixturing tasks need to rely on a solid base. Therefore, we provide a wide range of standard product base plates and a comprehensive line-up of profiles to perfectly suit the application. We are also open for customization requests.

COMPONENT TYPE MATERIAL

eco-fix base plates

M6 threaded grid, 12,5mm or 25,0 mm grid pattern. Fully compatible to eco-fix and eco-fix^{plus} components. Made from

thickness 15,0 mm. Lighter build for fully manual handling.

1	Part No.:	Available Sizes	Thickness	Thread	Thread grid pattern spacing
	K551306	125 x125 mm	10 mm	M6	12,5 x 12,5 mm
	K551226	250 x 125 mm	10 mm	M6	12,5 x 12,5 mm
	K551034	250 x 250 mm	10 mm	M6	12,5 x 12,5 mm
	K551533	500 x 400 mm	25 mm	M6	25 x 25 mm

Other sizes on request

eco-fix plus base plates for conventional use and for Manual Loading Systems MPS

M6 25,0 mm or 50,0 mm grid pattern base plates.

Fully compatible to eco-fix and eco-fix components. Thickness 25,0 mm.

Thicker build for sufficient stiffness when handling heavier workpieces.

Prepared for 3-point ball support on the CMM.

Can be used with the manual CMM loading system range MPS.

Part No.:	Available Sizes	Thicknesss	Maximum load	Thread	Thread grid pattern spacing
K551138	250 x 250 mm	25 mm	60kg	M6	25 x 25 mm
K551137	500 x 400 mm	25 mm	120 kg	M6	50 x 50 mm
K551202	600 x 600 mm	25 mm	250 kg	M6	50 x 50 mm

Other sizes on request

System pallets for Manual Loading Systems MPS

Non threaded system-base plates for full customization.

Customization can be executed by Mitutoyo, customer or third party company.

Thickness 25,0 mm. Prepared for 3-point ball support on the CMM.

Part No.:	Available Sizes	Thicknesss	Maximum load	Thread	Thread grid pattern spacing
K551356	250 x 250 mm	25 mm	60kg		none
K551357	500 x 400 mm	25 mm	120 kg		none
K551358	600 x 600 mm	25 mm	250 kg		none

These plates are also available without threaded grid for full customization. Other sizes on request.

Special base plates for CMM

M6 50,0 mm grid pattern base plates.

Fully compatible to eco-fix and eco-fix^{plus} components.

Thickness 15,0 mm.

Available Sizes	Thickness	Thread	Thread grid pattern spacing
according to CMM model	15 mm	M6	50 x 50 mm

Other sizes and models on request. The plates can be customized for any CMM brand.

Hard-coated Aluminium

Hard-coated

Aluminium







Hard-coated Aluminium

eco-fix and eco-fix plus compatible base component systems:

APPLICATION	PRODUCT LINES
	eco-fix
	eco-fix ^{plus}
	eco-fix eco-fix ^{plus}
Miltutovo	eco-fix eco-fix ^{plus}



Base Components - profile frame systems

In order to set-up bigger workpieces measurement ready, Mitutoyo has developed three profile types that offer endless options of combination and in fixture construction. The weight and cost efficiency is another striking feature of the multiflex profile line.

COMPONENT TYPE MATERIAL multiflex profile rail - Single function: Hard-coated Aluminium • Dovetail profile rail Fix the rail directly on the CMM granite. Set-up the fixture structure directly on the machine Dovetail slider components for attachment and positioning of eco-fix and eco-fixplus components. Lengths and screw hole positioning are customizable. multiflex profile frame - Dual functional profile: Hard-coated Aluminium • Fourfold dovetail • T-nut for flexible positioning Economically priced and ideal for building base frame structures for large-sized workpieces. Uses dovetail slider components for attachment and positioning of eco-fix and eco-fix^{plus} components. multiflex profile - Triple function profile: Hard-coated Aluminium • Fourfold dovetail • T-nut for flexible positioning • 50,0 mm bushing hole grid for fixed positioning Can be used as a large-sized stand-off on frame constructions and base plates. Uses dovetail slider components for attachment and positioning of eco-fix and eco-fixplus components. Fix multifix base components to set-up build-up modules on the 50,0 mm grid.





Base Components - eco-fix rail


The ultra-flexible CMM fixturing system eco-fix rail is suitable for small to midsize components. It ensures a fast set-up and change of orientation in just a few simple steps and is hardly limited in its possibilities. Three mini base plates, the positioning build-up blocks can be relocated in seconds, so the mounting points can be freely positioned via the rail system. Just like the corner connectors who determine the actual rail frame size. In the height level, the adjustability is guaranteed using height-adjustable mounting bolts. This enables you to reproducibly clamp workpieces in the measuring volume of the CMM.

COMPONENT TYPE	MATERIAL	
 eco-fix rail – Flexible positioning rail system using eco-fix and eco-fix policy components T-slot implied for additional fixturing options. Quick change of the base dimension according to workpiece size by moving the corner connectors. Fast repositioning of the positioning build-up blocks which have the functionality of a small base plate. Build an angle from the rails to easily reposition a base plate. 	Hard-coated Aluminium	
esitioning build-up block	Corner connector	

eco-fix rail



Due to the compatibility of the clamping elements, an expansion of the clamping system is possible at any time. Since the construction of a clamping device can be realized very quickly. Thanks to the well-thought-out system, the little time required is worthwhile even for small series, and even for individual parts. When the build-up blocks are removed, the frame can be used for fast repositioning of the eco-fix base plates.





Base Components – for profile connection

In order to build a frame structure, several profiles need to be connected. A rectangular frame can be build by using the support angles or the cross connectors, in up right direction the slider connector is the item of choice. End to end connection is carried out with the front-end connector and further alignment with the XYZ adjustment component.

	MATERIAL	
oport angle Mitutoyo 550509	Aluminium	
Cross connector		
Slider components		
nt-end connector		
XYZ adjustment		
	Cross connector Slider components Ont-end connector	Aluminium Cross connector Slider components

CONN	ECTION	APPLICA	ITION	PRODUCT LINES
	For a stable connection to our 50mm grid profiles use: K550461 Positioning bushing 12,5 mm and K551158 T-slot nut M6	For the rectangular connection of profile frames or the support of profiles on base plates	Milutoyo 550509	multiflex ^{profile} eco-fix eco-fix ^{plus}
	K551158 T-slot nuts and screws included	For the composition of frames or sideways mounting on profile components	Antidoyo 553100	multiflex ^{profile}
	Clamping lever	For setting up of adjustable cross connections. The dovetail slider can also be used as a stopper, for repositioning of slider components such as the vari-fix columns	Nanatary Proposed	multiflex ^{profile}
	Screws included	For the front-end connection of multiflex profiles	Mateo/0 551109	multiflex ^{profile}
	Screws included	For the front-end connection of multiflex profiles and fine positioning in 3 axes	Mitutoyo eco-fix 551305	multiflex ^{profile}



Base Components – for profile systems

As the abilities for direct attachment of support points and clamping components on the profiles are limited, additional components, the base components for profile systems are required. Therefore, a range of components for connection of build-up modules is available.

COMPONENT TYPE MATERIAL Components for Aluminium build-up module connection $multiflex^{\textit{profile}}$ For profiles or base plates Front end mount on profiles Free positioning **Slider component** for build-up module connection $multiflex^{\textit{profile}}$

Flexible build-up positioning on the profile

CONNECTION **APPLICATION PRODUCT LINES** For the connection of build-For a stable connection to our multiflexprofile 50mm grid profiles use: up modules on multiflex eco-fix K550461 Positioning bushing profiles and base plates eco-fix^{plus} 12,5 mm and K551158 T-slot nut M6 Can also be used as an alternative to cylindrical build-up columns on the base plate For a twist-free and stable For the front-end multiflexprofile connection of build-up connection to the profile endeco-fix face use: K551136 positioning modules on multiflex eco-fixplus bushing 10 mm. (only on the profiles triple function profile) For a stable connection to our For creating free multiflexprofile 50mm grid profiles use: receiving positions in eco-fix K550461 Positioning bushing cantilever construction. eco-fix^{plus} 12,5 mm and K551158 T-slot Also in 90° nut M6 Clamping lever Slider unit M6 multiflexprofile For free positioning on eco-fix muliflex profile components, eco-fix^{plus} e.g., for the build-up of receiving points



Base Components – for profile systems

How to connect base components for build-up modules on multiflex profiles

In just a few quick steps, the base component is attached on the 50 mm profile grid by using K550461 positioning bushing 12,5 mm and K551158 M6 T-slot nut. The bushing secures the correct positioning of the to be attached component.



MiStar eco-load duo

K543667 MiStar eco-load duo

The MiStar eco-load duo two pallet loading station enables a simple and fast workpiece exchange and a maximized throughput at a great price performance ratio.

Mutiple safety installations make sure, the operation is safe:

- The lowering monitor switch confirms when the pallet is in position.
- The laser controlled CMM home sensor ensures the measuring head is in home position for loading.
- Rigid pallet locks prevent undesired movement of the pallets.
- Pneumatic pallet lowering action
- Air unit, sensors and communication cables included



Optimized for eco-fix

The MiStar eco-load duo uses all advantages of the eco-fix pallet receiver system (see also from page 54). The pallets are set-up in 3-point positioning via attached ball screws in positioning prisms for accurate repositioning.

Required parts:

Part No.:	Description	qty.	see page
K551533	eco-fix pallet L 500x400mm	2	76
K551216	set of handles and ball screws	2	58



Please choose eco-fix kits or single components according to your requirement.

Pallet exchange










Base Components – for profile systems



Base Components – support & multi-position build-up columns

COMPONENT TYPE		MATERIAL
Multi-position build-up columns eco-fix eco-fix	multi-position build-up column and adapter K551212 for base plate attachment	Aluminium
multiflex profile as support column multiflex ^{profile}	multiflex	

CONNECTION	APPLICATION	PRODUCT LINES
Set up receiving and clamping positions with the help of brackets. Adaption of other components by customizing	For free and unrestricted orientation of the workpiece in any desired pick-up position and flexible positioning on the multiflex ^{profile} .	eco-fix eco-fix ^{plus}
	The shaft is rotatable, and the head is indexable. 375 mm to 1075 mm height vari-fix columns are always custom made, tailored to the needs of the customer! Accessories and various versions available on request.	





Build-up components – location pinsChoose the right location pins, to build-up the required height of the fixture

COMPONENT TYPE			MATERIAL	
Location pin	Ø 20mm standard	Ø 12mm small	Aluminium	
eco-fix	Mandayo Waladayo Waladayo Waladayo Waladayo Waladayo Waladayo Waladayo Waladayo	October October		
Location pin	Ø 20mm standard		Stainless steel	
eco-fix ^{plus}	Selectory Secretary Secretary	Requires thread bolt K550592-10 for M6 connection		
Joint	Ø 20mm standard	Ø 12mm small	Aluminium	
eco-fix				
Joint	Ø 20mm standard		Stainless steel	
eco-fix ^{plus}				

CONNECTION TOP	CONNECTION BOTTOM		APPLICATION	PRODUCT LINES
Type A Internal M6 thread or Type B: Bore for pin attachment 6 mm - Ø 12mm location pin 8 mm - Ø 20mm location pin	Integrated M6 thread bolt both: Integrated M6 thread bolt Integrated M6 thread bolt	For the adjustment of the required height of the fixture	Mitutoyo eco-fue co-fue sinos	eco-fix
Type A Internal M6 thread Type B: 8 mm bore for pin attachment	Separate M6 thread bolt both: Separate M6 thread bolt	For the adjustment of the required height of the fixture		eco-fix ^{plus}
Integrated pin 6 mm - Ø 12mm joint 8 mm - Ø 20mm joint	Internal M6 thread	To create free angles in space		eco-fix
Integrated M6 thread bolt	Integrated M6 thread bolt	To create free angles in space	Rom:	eco-fix ^{plus}



Build-up components - brackets

Type A Brackets are required, when the M6 grid of the base plates doesn't fit the part size. The slotted holes ensure the right positioning. Type B brackets are used to build clamping positions directly in line with the receiving position.

COMPONENT	ТҮРЕ		MATERIAL	
Brackets	Туре А:		Aluminium	
eco-fix	Miltutoyo asadas ssioss			
	Type B:	Slot nut		
	Miltutoyo esorgists	Sproke		
Brackets	Туре А:		Stainless steel	
eco-fix ^{plus}	Minutoyo 550345			
	Туре В:	Slot nut		
	Substitute of the substitute o	PROTES		
	Туре С:			
	1 Milanboyo 550634			
	Type D:			
	Manua yo 550598			

CONNECTION LEFT	CONNECTION RIGHT	APPLICATION	PRODUCT LINES
Type A Internal M6 thread	6,6mm slotted hole for M6 bolts	Mount the location pin on the bracket by using the M6 hole. Use the slotted hole to reach positions that are not covered by the M6 grid of the base plates	eco-fix
Type B Bore for location pin attachment Ø 12mm location pin Ø 20mm location pin	8 mm slotted hole for dedicated slot nut	For mounting on location pins, to reach any position, e.g., for positioning of clamping elements directly on receiving points, by using the slot nut	
Type A Internal M6 thread	6,6mm slotted hole for M6 bolts	Mount the location pin on the bracket by using the M6 hole. Use the slotted hole to reach positions that are not covered by the M6 grid of the base plates	eco-fix ^{plus}
Type B Bore for location pin attachment Ø 20mm location pin	8 mm slotted hole for dedicated slot nut	For mounting on location pins, to reach any position, e.g., for positioning of clamping elements directly on receiving points, by using the slot nut	
Type C Bore for location pin attachment Ø 20mm location pin	Internal M6 thread	For mounting a spring clip pin close to the location pin	
Type D Bore for pin attachment Ø 8 mm pin	6,6mm slotted hole for M6 bolts	For creating free receiving positions in cantilever construction. Also in 90°	



Positioning and stopper components

Positioning and stopper components are used for accurately defining the position and to reposition the part. These components come in a wide range of choice, always spot on the requirement. Simple block shaped workpieces, as well as rotationally symetric parts are more complicated shapes are suited by our product range.

COMPONENT TYPE	small Ø 6mm connection pin	eco-fix	standard Ø 8mm connection pin	eco-fix eco-fix ^{plus}	MATERIAL	
Stopper			ıll		Stainless steel	
Stopper with support surface						
Backsquare					Stainless steel	
Flat top			551070			
Cone sphere cylinder blade					Stainless steel	
	Withdows 551071		1 mm			
V-block magnet V-block			9	U	Stainless steel	
Prism			Connect with fastening K550522-10 2x M4	g element -screw	K550522-10	

CONNECTION

APPLICATION

PRODUCT LINES

For receiving a workpiece in a defined position



eco-fix eco-fix^{plus}

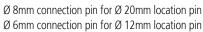




For receiving a workpiece in a defined position in XYZ



eco-fix eco-fix^{plus}



Ø 8mm connection pin for Ø 20mm location pin \emptyset 6mm connection pin for \emptyset 12mm location pin

> For direct workpiece support



Ø 8mm connection pin for Ø 20mm location pin Ø 6mm connection pin for Ø 12mm location pin

For receiving parts in bores or centerings etc.



eco-fix eco-fix^{plus}



Ø 8mm connection pin for Ø 20mm location pin \emptyset 6mm connection pin for \emptyset 12mm location pin

For receiving e.g., rotationally symmetrical test parts without center hole

For receiving of e.g. rotationally symmetrical parts in a defined position



eco-fix eco-fix^{plus}



Clamping components
Repeatable fixturing relies on a secure clamping of the to be measured component. Therefore, a wide selection of clamping components is available.

COMPONENT TYPE			MATERIAL
Push rod clamps			Stainless steel
Spring clips	in the state of th	Addition of Additi	Stainless steel
Magnetic receivers	Ø 12mm small	Ø 20mm standard	Aluminium
		Ø 20mm standard	Stainless steel
Vises	Amport still in		Stainless steel





Decisive factors

1. Application

TACTILE MEASUREMENT

2. Dimension

Base type Base plates:

- BASE PLATES

 · up to 500x400mm
 (manual handling)
- · up to 600x600mm (loading station only)



3. Mass

Product Line Light- to medium weight workpieces:







4. Through-put

Set-up method Serial measurement:



Pallet receiver system

Manual loading system options:

5. Efficiency

Loading System



Pallet receiver system

Fixture system guide







Profile frames:

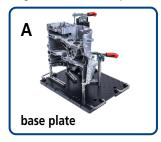


Medium to heavy weight workpieces:





Single measurement options:

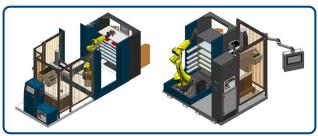






Automatic loading system:







eco-fix kits

eco-fix Starter kits Beginner level fixturing

3-point fixture set up in one plane

Advantages:

- Enough fixturing materials to easily set up a simple workpiece
- Entry level kits easy to overview
- Lower cost
- Scope is easily extended by using extension sets



eco-fix Starter Kit S

Part No.	04	Part name
	Qty.	rart name
Base Compone	ents	
Base plate		
K551034	1	Base plate 250 mm x 250 mm
Build-up Comp	onents	
Columns		
K551026	1	Location pin ø 12 mm x 50 mm
K551028	2	Location pin ø 20 mm x 13 mm
K551029	1	Location pin ø 20 mm x 25 mm
K551043	3	Location pin ø 20 mm with bore 8 mm
Brackets		
K551036	2	Receiver bracket large
Positioning Co	mponents	
K551070	1	Flat top ø 20 mm
K550982	1	Stopper element
K550248	1	Back square
Clamping Com	ponents	
K550716	1	Straight pin with thread, M6 x 75 mm
K550279	1	Spring clip, ø 8 mm, L = 60 mm
Screws and Wa	ashers	
K550110	4	Cylinder head screw M6 x 20 mm
K550591	4	Washer ø 6.4 mm x ø 17 mm
Total qty.	23	











eco-fix Starter Kit L



Part No.	Qty.	Part name
Base Compon	ents	
Base plate		
K551533	1	Base plate 500 mm x 400 mm
Build-up Com	ponents	
Columns		
K551026	1	Location pin ø 12 mm x 50 mm
K551028	2	Location pin ø 20 mm x 13 mm
K551029	1	Location pin ø 20 mm x 25 mm
K551043	3	Location pin ø 20 mm with bore 8 mm
Brackets		
K551036	2	Receiver bracket large
Positioning Co	omponents	
K551070	1	Flat top ø 20 mm
K550982	1	Stopper element
K550248	1	Back square
Clamping Con	ponents	
K550716	1	Straight pin with thread, M6 x 75 mm
K550279	1	Spring clip, ø 8 mm, L = 60 mm
Screws and W	ashers	
K550110	4	Cylinder head screw M6 x 20 mm
K550591	4	Washer ø 6.4 mm x ø 17 mm
Total qty.	23	





eco-fix Starter Kit extension sets

eco-fix Extension Set Stand-offs

Part No.: K551286

Part No.	Qty.	Part name
Build-up Com	ponents	
Columns		
K551040	2	Adjustable location pin ø 20 mm
K551030	1	Location pin ø 20 mm x 50 mm
K551026	1	Location pin ø 12 mm x 50 mm
Total qty.	4	



eco-fix Extension Set Clamping Elements

Part No.: K551287


Part No.	Qty.	Part name
Build-up Com	ponents	
Columns		
K551026	1	Location pin ø 12 mm x 50 mm
Clamping Con	ponents	
K550716	1	Straight pin with thread, M6 x 75 mm
K550279	1	Spring clip, ø 8 mm, L = 60 mm
Total qty.	3	



eco-fix Tool Kit Part No.: K551288

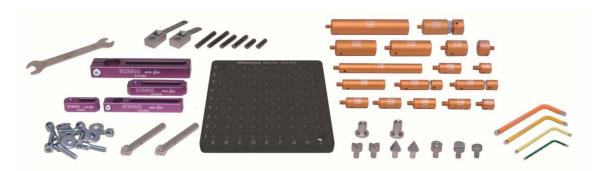
Part No.	Qty.	Part name
Tools		
K551050	1	Allen key 2 mm
K551051	1	Allen key 3 mm
K551052	1	Allen key 4 mm
K551053	1	Allen key 5 mm
K551054	1	Double open-ended spanner 10-17
Total qty.	5	







eco-fix Kit XXS



Part No.	Qty.	Part name
Base Compor	<u> </u>	
Base plate		
K551306	1	Base plate 125 mm x 125 mm
Build-up Com	ponents	
Columns		
K551024	2	Location pin ø 12 mm x 13 mm
K551025	2	Location pin ø 12 mm x 25 mm
K551026	1	Location pin ø 12 mm x 50 mm
K551027	1	Location pin ø 12 mm x 100 mm
K551028	1	Location pin ø 20 mm x 13 mm
K551029	1	Location pin ø 20 mm x 25 mm
K551030	1	Location pin ø 20 mm x 50 mm
K551031	1	Location pin ø 20 mm x 100 mm
K551040	1	Adjustable location pin ø 20 mm
K551041	2	Adjustable location pin ø 12 mm
K551042	3	Location pin ø 12 mm with bore 6 mm
Brackets		
K551035	1	Receiver bracket small
K551036	1	Receiver bracket large
K551044	1	Receiver bracket L = 90 mm, ø 12 mm
K551045	1	Receiver bracket L = 120 mm, ø 20 mm
K551046	1	Slotted nut for receiver bracket h = 12 mm
K551047	1	Slotted nut for receiver bracket h = 15 mm
Positioning C	omponents	
K550262	2	V-block mini, ø12mm
K550261	2	Cone receiver mini, ø12 mm
K550250	1	Stopper element mini, ø 6 mm
K550247	1	Back square mini, ø 6 mm
K551069	1	Flat top ø 12 mm
K550888	2	Straight pin ø 6 mm x 20 mm
K550889	2	Straight pin ø 6 mm x 30 mm
K550890	2	Straight pin ø 6 mm x 40 mm
Clamping Co	mponents	
K550716	2	Straight pin with thread, M6 x 75 mm
K550279	1	Spring clip, ø 8 mm, L = 60 mm
K550554	1	Spring clip, ø 8 mm, L = 40 mm
Screws and V	Vashers	
K550563	2	Cylinder head screw M6 x 25 mm
K550110	6	Cylinder head screw M6 x 20 mm
K550591	8	Washer ø 6.4 mm x ø 17 mm
Tools		
K551050	1	Allen key 2 mm
K551051	1	Allen key 3 mm
K551052	1	Allen key 4 mm
K551053	1	Allen key 5 mm
K551054	1	Double open-ended spanner 10-17
Total qty.	61	





eco-fix Kit XS



Part No.	Qty.	Part name
Base Compon	ents	
Base plate		
K551226	1	Base plate 250x125; eco-fix
Build-up Com	ponents	
Columns		
K551024	2	Location pin ø 12 mm x 13 mm
K551025	2	Location pin ø 12 mm x 25 mm
K551026	1	Location pin ø 12 mm x 50 mm
K551027	1	Location pin ø 12 mm x 100 mm
K551028	1	Location pin ø 20 mm x 13 mm
K551029	1	Location pin ø 20 mm x 25 mm
K551030	1	Location pin ø 20 mm x 50 mm
K551031	1	Location pin ø 20 mm x 100 mm
K551040	1	Adjustable location pin ø 20 mm
K551041	2	Adjustable location pin ø 12 mm
K551042	3	Location pin ø 12 mm with bore 6 mm
Brackets		
K551035	1	Receiver bracket small
K551036	1	Receiver bracket large
K551044	1	Receiver bracket L = 90 mm, ø 12 mm
K551045	1	Receiver bracket L = 120 mm, ø 20 mm
K551046	1	Slotted nut for receiver bracket h = 12 mm
K551047	1	Slotted nut for receiver bracket h = 15 mm
Positioning Co	omponents	
K550262	2	V-block mini, ø12mm
K550261	2	Cone receiver mini, ø12 mm
K550250	1	Stopper element mini, ø 6 mm
K550247	1	Back square mini, ø 6 mm
K551069	1	Flat top ø 12 mm
K550888	2	Straight pin ø 6 mm x 20 mm
K550889	2	Straight pin ø 6 mm x 30 mm
K550890	2	Straight pin ø 6 mm x 40 mm
Clamping Cor	nponents	2.1.2.1.2.1.1.1.1.1.1.1.1.1.1.1.1.1.1.1
K550716	2	Straight pin with thread, M6 x 75 mm
K550279	1	Spring clip, ø 8 mm, L = 60 mm
K550554	1	Spring clip, ø 8 mm, L = 40 mm
Screws and W	ashers	
K550563	2	Cylinder head screw M6 x 25 mm
K550110	6	Cylinder head screw M6 x 20 mm
K550591	8	Washer ø 6.4 mm x ø 17 mm
Tools		
K551050	1	Allen key 2 mm
K551051	1	Allen key 3 mm
K551052	1	Allen key 4 mm
K551053	1	Allen key 5 mm
K551053 K551054	1	Allen key 5 mm Double open-ended spanner 10-17







eco-fix Kit S




Part No.: K551048

art No.	Qty.	Part name
ase Compon	ents	
ase plate		
551034	1	Base plate 250 mm x 250 mm
551032	2	Clamping claw
uild-up Com	ponents	
olumns		
551024	1	Location pin ø 12 mm x 13 mm
551025	1	Location pin ø 12 mm x 25 mm
551026	1	Location pin ø 12 mm x 50 mm
551027	1	Location pin ø 12 mm x 100 mm
551028	1	Location pin ø 20 mm x 13 mm
551029	1	Location pin ø 20 mm x 25 mm
551030	1	Location pin ø 20 mm x 50 mm
551031	1	Location pin ø 20 mm x 100 mm
551040	1	Adjustable location pin ø 20 mm
551041	1	Adjustable location pin ø 12 mm
551042	3	Location pin ø 12 mm with bore 6 mm
rackets		
551035	1	Receiver bracket small
551036	1	Receiver bracket large
551044	1	Receiver bracket L = 90 mm, ø 12 mm
551045	1	Receiver bracket L = 120 mm, ø 20 mm
551046	1	Slotted nut for receiver bracket $h = 12 \text{ mm}$
551047	1	Slotted nut for receiver bracket h = 15 mm
ositioning C	omponents	
550262	2	V-block mini, ø12mm
550261	2	Cone receiver mini, ø12 mm
550250	1	Stopper element mini, ø 6 mm
550247	1	Back square mini, ø 6 mm
550888	2	Straight pin ø 6 mm x 20 mm
550889	2	Straight pin ø 6 mm x 30 mm
550890	2	Straight pin ø 6 mm x 40 mm
lamping Con		
550716	2	Straight pin with thread, M6 x 75 mm
550279	1	Spring clip, ø 8 mm, L = 60 mm
550554	1	Spring clip, ø 8 mm, L = 40 mm
rews and W		
550563	2	Cylinder head screw M6 x 25 mm
550110	6	Cylinder head screw M6 x 20 mm
550591	8	Washer ø 6.4 mm x ø 17 mm
ools		
551050	1	Allen key 2 mm
551051	1	Allen key 3 mm
551052	1	Allen key 4 mm
551053	1	Allen key 5 mm
	1	Double open anded chapper 10, 17
551054 otal qty.	59	Double open-ended spanner 10-17





eco-fix Kit L



Part No.: K5	J 1349	
Part No.	Qty.	Part name
Base Compone	ents	
Base plate		
K551533	1	Base plate 500 mm x 400 mm
K551032	3	Clamping claw
Build-up Comp	onents	
Columns		
K551024	2	Location pin ø 12 mm x 13 mm
K551025	2	Location pin ø 12 mm x 25 mm
K551026	2	Location pin ø 12 mm x 50 mm
K551027	2	Location pin ø 12 mm x 100 mm
K551028	2	Location pin ø 20 mm x 13 mm
K551029	2	Location pin ø 20 mm x 25 mm
K551030	2	Location pin ø 20 mm x 50 mm
K551031	2	Location pin ø 20 mm x 100 mm
K551040	2	Adjustable location pin ø 20 mm
K551041	2	Adjustable location pin ø 12 mm
K551042	3	Location pin ø 12 mm with bore 6 mm
K551043	3	Location pin ø 20 mm with bore 8 mm
Brackets		
K551035	2	Receiver bracket small
K551036	1	Receiver bracket large
K551044	1	Receiver bracket L = 90 mm, ø 12 mm
K551045	2	Receiver bracket L = 120 mm, ø 20 mm
K551046	1	Slotted nut for receiver bracket $h = 12 \text{ mm}$
K551047	2	Slotted nut for receiver bracket h = 15 mm
Positioning Co	mponents	
K550262	2	V-block mini, ø12mm
K550261	2	Cone receiver mini, ø12 mm
K550250	1	Stopper element mini, ø 6 mm
K550247	1	Back square mini, ø 6 mm
K550058	2	V-block
K550365	2	Cone Receiver
K550982	1	Stopper element
K550248	1	Back square
K550888	2	Straight pin ø 6 mm x 20 mm
K550889	2	Straight pin ø 6 mm x 30 mm
K550890	2	Straight pin ø 6 mm x 40 mm
K550000	2	Straight pin ø 8 mm x 30 mm
K550001	2	Straight pin ø 8 mm x 50 mm
K550002	2	Straight pin ø 8 mm x 65 mm
Clamping Com	ponents	
K550716	3	Straight pin with thread, M6 x 75 mm
K550279	2	Spring clip, ø 8 mm, L = 60 mm
K550554	1	Spring clip, ø 8 mm, L = 40 mm

Part No.	Qty.	Part name
Screws and W	ashers	
K550563	6	Cylinder head screw M6 x 25 mm
K550110	6	Cylinder head screw M6 x 20 mm
K550591	12	Washer ø 6.4 mm x ø 17 mm
Tools		
K551050	1	Allen key 2 mm
K551051	1	Allen key 3 mm
K551052	1	Allen key 4 mm
K551053	1	Allen key 5 mm
K551054	1	Double open-ended spanner 10-17
Total	98	








eco-fix Kit MAG-S




Part No.	Qty.	Part name
Base Compon	ents	
Base plate		
K551034	1	Base plate 250 mm x 250 mm
K551032	2	Clamping claw
Build-up Com	ponents	
Columns		
K551024	3	Location pin ø 12 mm x 13 mm
K551025	3	Location pin ø 12 mm x 25 mm
K551026	3	Location pin ø 12 mm x 50 mm
K551027	3	Location pin ø 12 mm x 100 mm
K551041	3	Adjustable location pin ø 12 mm
K551042	3	Location pin ø 12 mm with bore 6 mm
Brackets		
K551035	3	Receiver bracket small
K551044	2	Receiver bracket L = 90 mm, ø 12 mm
K551046	2	Slotted nut for receiver bracket h = 12 mm
Positioning Co	omponents	
K550889	3	Straight pin ø 6 mm x 30 mm
K550890	3	Straight pin ø 6 mm x 40 mm
Clamping Con	nponents	
K551073	3	Magnetic receiver ø 12 mm
Screws and W	ashers	
K550563	5	Cylinder head screw M6 x 25 mm
K550110	10	Cylinder head screw M6 x 20 mm
K550591	15	Washer ø 6.4 mm x ø 17 mm
Tools		
K551050	1	Allen key 2 mm
K551051	1	Allen key 3 mm
K551052	1	Allen key 4 mm
K551053	1	Allen key 5 mm
K551054	1	Double open-ended spanner 10-17
Total qty.	72	







eco-fix Kit MAG-L



		The second secon
Part No.	Qty.	Part name
Base Compon	ents	
Base plate		D. L. 500
K551533	1	Base plate 500 mm x 400 mm
K551032	3	Clamping claw
Build-up Com	ponents	
Columns		
K551028	3	Location pin ø 20 mm x 13 mm
K551029	3	Location pin ø 20 mm x 25 mm
K551030	3	Location pin ø 20 mm x 50 mm
K551031	3	Location pin ø 20 mm x 100 mm
K551040	3	Adjustable Location pin ø 20 mm
K551043	3	Location pin ø 20 mm with bore 8 mm
Brackets		
K551036	3	Receiver bracket large
K551045	2	Receiver bracket L = 120 mm; ø 20 mm
Positioning Co	mponents	
K550000	3	Straight pin ø 8 mm x 30 mm
K550001	3	Straight pin ø 8 mm x 50 mm
Clamping Con	ponents	
K551074	3	Magnetic receiver ø 20 mm
Screws and W	ashers	
K550563	10	Cylinder head screw M6 x 25 mm
K550110	10	Cylinder head screw M6 x 20 mm
K550591	20	Washer ø 6.4 mm x ø 17 mm
Tools		
K551050	1	Allen key 2 mm
K551051	1	Allen key 3 mm
K551052	1	Allen key 4 mm
K551053	1	Allen key 5 mm
K551054	1	Double open-ended spanner 10-17
Total qty.	81	· ·







eco-fix Kit quick-S



Part No.	Qty.	Part name
Base Compon	ents	
Base plate		
K551034	1	Base plate 250 mm x 250 mm
K551032	2	Clamping claw
Build-up Com	ponents	
Columns		
K551043	3	Receiver bolt ø 20 mm; bore Ø8 mm
K551303	3	Joint stand eco-fix S20
Brackets		
K551227	3	Receiving bracket for joint stand
Positioning Co	omponents	
K551070	2	Flat top ø 20 mm x 22 mm
K550982	1	Stopper element ø 20
Clamping Con	ponents	
K550716	2	Cylinder pin with thread, M6 x 75 mm
K550279	2	Spring clip without ball ø 8 x 60 mm
K551228	1	Clamping thimble, KT1 Alu, M6
Tools		
K551229	1	Double open-ended wrench 7-8 mm
Total qty.	21	





eco-fix rail Kit S



Fait No., K331279		
Part No.	Qty.	Part name
Base Compone	ents	
Rails		
K551273	1	Clamping profile rail 800 mm
K551271	2	Clamping profile rail with slot 500 mm
K551908	2	Clamping claw
K550909	2	Corner Joint
K551907	3	Clamping plate
Build-up Com	ponents	
Columns		
K551043	3	Location pin ø 20 mm with bore 8 mm
K551029	2	Location pin ø 20 mm x 25 mm
K551030	3	Location pin ø 20 mm x 50 mm
K551040	3	Adjustable location pin ø 20 mm
Positioning Co	mponents	
K550282	1	Stopper element ø 20 mm
K550261	1	Back square ø 20 mm
K551070	1	Flat top ø 20 mm
K550042	1	Back square 30 mm x 30 mm
K550249	1	Stopper element 30 mm x 25 mm
Clamping Com	ponents	
K550716	1	Straight pin with thread, M6 x 75 mm
K550279	1	Spring clip, ø 8 mm, L = 60 mm
K550554	1	Spring clip, ø 8 mm, L = 40 mm
Tools		
K551261	1	Hexagon spanner with t-handle
K551054	1	Double open-ended spanner 10-17
Total qty.	31	










eco-fix^{plus} Kit L


Part No.	Qty.	Part name
Base Compon		
Base plate		
K551137	1	Base plate eco-fix ^{plus} 500x400mm
Handles		
K551199	2	2pcs. Handles for eco-fix base plates
Build-up Com	ponents	
Columns		
K551061	2	Adjustable receiver bushing, 8H7 bore
K551249	2	Adjustable location pin with M6 thread.
K550521-10	3	Cube M6
K550529-10	2	Joint eco-fix ^{plus}
K551236	4	Location pin eco-fix ^{plus} Ø20,0 x 13,0mm.
K551237	4	Location pin eco-fix ^{plus} ø20x25mm
K551238	4	Location pin eco-fix ^{plus} ø20x50mm
K551239	4	Location pin eco-fix ^{plus} ø20x100mm
K551240	3	Location pin eco-fix ^{plus} ø8H7
Brackets		·
K550345-10	2	Receiver bracket M6 L=100
K551246	2	Receiver bracket eco-fix ^{plus} M6 L=70mm
K551247	2	Receiver bracket eco-fix ^{plus} L=120mm
K551248	1	Receiver bracket eco-fix ^{plus} L=170mm
Positioning Co	omponents	
K550335-10	3	Connector with 8 mm fitting bore.
K550340	2	Prism 90°
K550341	2	Prism 120°
K550058	2	V-anvil insert ø 20 mm
K550248	2	Backsquare insert ø 20 mm
K551072	2	Sphere top insert ø 20 mm
K550365	2	Cone receiver insert ø 20 mm
K550982	2	Stopper insert ø 20 mm
K550000	2	Straight pin stopper d=8mm L=30mm
K550001	2	Straight pin stopper d=8mm L=50mm
K550002	2	Straight pin stopper d=8mm L=65mm
K550003	2	Straight pin stopper d=8mm L=80mm
K550557-10	16	Headless screw 25,0 mm
K550592-10	16	Headless screw 20,0 mm
Clamping Con	nponents	
K550554	2	Spring clip bore $\emptyset = 8 \text{ mm L} = 40 \text{ mm}$
K550279	2	Spring clip bore $\emptyset = 8 \text{ mm L} = 60 \text{ mm}$
K550716	4	Straight pin for spring clips ø 12 mm
K551242	2	Magnetic receiver
K550009-10	2	Toggle clamp M8
K550012-10	2	Pressure spindle M8
K550522-10	4	Fastening element for toggle clamps
K550536-10	1	Clamping extension M8 for K550009
K550010-10	2	Toggle clamp M4
K550013-10	2	Pressure spindle M4, L = 28,0 mm
Screws		
K550564	20	Screw M 6 x 30mm
K550591	20	Washer 6,4mm x 17mm


Part No.	Qty.	Part name
Tools		
K551054	1	Double open-ended spanner SW 10-17
K551050	1	Allen key 2 mm
K551051	1	Allen key 3 mm
K551052	1	Allen key 4 mm
K551053	1	Allen key 5 mm
K550367	1	Open-end spanner SW 19
K550131	1	Open-end spanner SW 7
K550130	1	Open-end spanner SW 13
Total qty.	166	















eco-fix^{plus} engine and gearbox Kit

B ()	0.	la .
Part No.	Qty.	Part name
Base compone	ents	
Base plate		B 1 500 400
K551137	1	Base plate eco-fix plus 500x400mm
Handles	_	
K551199	2	2pcs. Handles for eco-fix base plates
Build-up Com	ponents	
Profiles		
K551109	1	multiflex ^{profile} 400mm
K651115	1	Cover plate multiflex profile
Build-up plate		
K550597-10	2	Mounting cuboid for module assembly
K550601-10	2	Mounting plate for module assembly
K550521-10	2	Cube M6
K550509-10	2	Angle 100/100 f. right-angled connection
K550461-10	16	Bushing; ø12,49mm
Columns		
K551061	2	Adjustable receiver bushing, 8H7 bore
K551249	2	Adjustable location pin with M6 thread.
K550521-10	3	Cube M6
K550529-10	2	Joint eco-fix ^{plus}
K551237	4	Location pin eco-fix ø20x25mm
K551238	4	Location pin eco-fix ^{plus} ø20x50mm
K551239	4	Location pin eco-fix ^{plus} ø20x100mm
K551240	3	Location pin eco-fix ^{plus} ø8H7
Brackets		
K550345-10	2	Receiver bracket M6 L=100
K551246	2	Receiver bracket eco-fix ^{plus} M6 L=70mm
K551247	2	Receiver bracket eco-fix ^{plus} L=120mm
K550605-10	2	Receiver bracket w.pin hole L = 100 mm
Positioning Co	omponents	
K550073	2	Cylinder pin insert Ø 22,0-26,0mm
K550067	2	Cylinder pin insert Ø 10,0-20,0mm
K550248	1	Backsquare insert ø 20 mm
K550365	2	Cone receiver insert ø 20 mm
K550982	2	Stopper insert ø 20 mm
K551072	2	Sphere top insert ø 20 mm
K550000	3	Straight pin stopper d=8mm L=30mm
K550001	3	Straight pin stopper d=8mm L=50mm
K550003	3	Straight pin stopper d=8mm L=80mm
K550557-10	16	Headless screw 25,0 mm
K550592-10	16	Headless screw 20,0 mm
Clamping Con	iponents	
K550554	2	Spring clip bore $\emptyset = 8 \text{ mm L} = 40 \text{ mm}$
K550279	2	Spring clip bore $\emptyset = 8 \text{ mm L} = 60 \text{ mm}$
K550716	4	Straight pin for spring clips ø 12 mm
K550009-10	2	Toggle clamp M8
K550522-10	4	Fastening element for toggle clamps
K550536-10	1	Extension Bracket for K550009
K550010-10	2	Toggle clamp, small M4
Screws		
K550564	20	Screw M 6 x 30mm
K550591	20	Washer 6,4mm x 17mm

Part No.	Qty.	Part name
Tools		
K551054	1	Double open-ended spanner SW 10-17
K551050	1	Allen key 2 mm
K551051	1	Allen key 3 mm
K551053	1	Allen key 5 mm
K550367	1	Open-end spanner SW 19
K550131	1	Open-end spanner SW 7
K550130	1	Open-end spanner SW 13
Total qty.	177	












eco-fix^{plus} multiflex^{profile} Combi Kit

Profiles K551115	Part No.	Qty.	Part name
K551115 4 Cover plate multiflex profile K551112 2 multiflex profile 1000mm K551110 2 multiflex profile 500mm K551199 2 2pcs. Handles for eco-fix base plates K551158 8 Sliding block M6 multiflex profile K5509-10 4 Angle 100/100 f. right-angled connection K551158 16 Sliding block M6 multiflex profile K550461-10 16 Positioning pin K550563-10 16 Screws 3-point set-up K551280 2 Adjustable foot for multiflex profile K551281 3 Fixed foot for multiflex profile K551285 5 Sliding block M6 multiflex profile K550563-10 5 Screws Build up Components Slider element K550120 1 Slider element K5502620 1 Clamp lever Build-up plates K551120 3 End plate 100 (Fl. 50x25x100) K551128 6 Sliding block M6 multiflex profile K551240 K550563-10 <th>Frame compor</th> <th></th> <th></th>	Frame compor		
K551112 2 multiflex profile 1000mm K551110 2 multiflex profile 500mm Handles K551199 2 2pcs. Handles for eco-fix base plates K551158 8 Sliding block M6 multiflex profile K550509-10 4 Angle 100/100 f. right-angled connection K551158 16 Sliding block M6 multiflex profile K550563-10 16 Screws 3-point set-up K551280 2 Adjustable foot for multiflex profile K551281 3 Fixed foot for multiflex profile K551281 Sliding block M6 multiflex profile K550563-10 5 Screws Sulid up Components Slider element K550957-10 Slider element K5502620 1 Clamp lever Sulid-up plates K551120 3 End plate 100 (Fl. 50x25x100) K551158 6 Sliding block M6 multiflex profile K550563-10 6 Screws K550120 1 Clamp lever Suliding block M6 multiflex profile K550563-10 Screws K550160-10 K550160-10 Screws K550160-10	Profiles		
K551110 2 multiflex paralle 500mm	K551115	4	Cover plate multiflex profile
### Handles ### K551199 2 2pcs. Handles for eco-fix base plates ### K551158 8 Sliding block M6 multiflex profile ### Angles ### K550509-10 4 Angle 100/100 f. right-angled connection ### K550509-10 16 Sliding block M6 multiflex profile ### K550461-10 16 Positioning pin ### K550563-10 16 Screws ### 3-point set-up ### K551280 2 Adjustable foot for multiflex profile ### K551281 3 Fixed foot for multiflex profile ### K551281 3 Fixed foot for multiflex profile ### K5515188 5 Sliding block M6 multiflex profile ### K550563-10 5 Screws ### Build up Components ### Slider components ### Slider components ### Slider element ### K502620 1 Clamp lever ### Build-up plates ### ### K550563-10 6 Screws ### ### Sliding block M6 multiflex profile ### K550563-10 6 Screws ### K550563-10 6 Screws ### K550563-10 6 Screws ### K550461-10 6 Positioning pin ### Columns ### K551249 2 Adjustable receiver bushing, 8H7 bore ### K551249 2 Adjustable location pin with M6 thread. ### K550563-10 16 Headless screw 25,0 mm ### K550563-10 16 Headless screw 20,0 mm ### K550592-10 16 Headless screw 20,0 mm ### K551236 4 Location pin eco-fix polic @20,0 x 13,0mm. ### K551237 4 Location pin eco-fix polic @20,0 x 13,0mm. ### K551237 4 Location pin eco-fix polic @20,0 x 13,0mm. ### K551238 4 Location pin eco-fix polic @20,0 x 13,0mm. ### K551239 4 Location pin eco-fix polic @20,0 x 13,0mm. ### K551240 3 Location pin eco-fix polic @20,0 x 13,0mm. ### K551240 3 Location pin eco-fix polic @20,0 x 13,0mm. ### K551240 3 Location pin eco-fix polic @20,0 x 13,0mm. ### K551240 3 Location pin eco-fix polic @20,0 x 13,0mm. ### K551240 3 Location pin eco-fix polic @20,0 x 13,0mm. ### K551240 3 Location pin eco-fix polic @20,0 x 13,0mm. ### K551240 3 Location pin eco-fix polic @20,0 x 13,0mm. ### K551240 3 Location pin eco-fix polic @20,0 x 13,0mm. ### K551240 3 Location pin eco-	K551112	2	multiflex ^{profile} 1000mm
K551199 2 2pcs. Handles for eco-fix base plates K551158 8 Sliding block M6 multiflex profile Angles K550509-10 4 Angle 100/100 f. right-angled connection K555158 16 Sliding block M6 multiflex profile K550461-10 16 Positioning pin K550563-10 16 Screws 3-point set-up K551280 2 Adjustable foot for multiflex profile K551281 3 Fixed foot for multiflex profile K551528 5 Sliding block M6 multiflex profile K550563-10 5 Screws Build up Components Slider element K550957-10 1 Slider element K502620 1 Clamp lever Build-up plates K551158 6 Sliding block M6 multiflex profile K551158 6 Sliding block M6 multiflex profile K550563-10 6 Screws K551158 6 Sliding block M6 multiflex profile K550563-10 6 Screws K550563-10 6 Screws <t< td=""><td>K551110</td><td>2</td><td>multiflex^{profile} 500mm</td></t<>	K551110	2	multiflex ^{profile} 500mm
K551158 8 Sliding block M6 multiflex profile Angles K550509-10 4 Angle 100/100 f. right-angled connection K555158 16 Sliding block M6 multiflex profile K550461-10 16 Positioning pin K550563-10 16 Screws 3-point set-up K551280 2 Adjustable foot for multiflex profile K551281 3 Fixed foot for multiflex profile K551588 5 Sliding block M6 multiflex profile K550563-10 5 Screws Build up Components Slider element K550957-10 1 Slider element K5002620 1 Clamp lever Build-up plates K551158 6 Sliding block M6 multiflex profile K551158 6 Sliding block M6 multiflex profile K550563-10 6 Screws K551158 6 Sliding block M6 multiflex profile K550563-10 6 Screws K551061 2 Adjustable profile K550563-10 6 Screws K551249	Handles		
## Angles ## K550509-10	K551199	2	2pcs. Handles for eco-fix base plates
K550509-10 4 Angle 100/100 f. right-angled connection K551158 16 Sliding block M6 multiflex profile K550461-10 16 Positioning pin K550563-10 16 Screws 3-point set-up K551280 2 Adjustable foot for multiflex profile K551281 3 Fixed foot for multiflex profile K55158 5 Sliding block M6 multiflex profile K550563-10 5 Screws Build up Components Slider components K550957-10 1 Slider element K502620 1 Clamp lever Build-up plates K551120 3 End plate 100 (FI. 50x25x100) K551158 6 Sliding block M6 multiflex profile K550563-10 6 Screws K550563-10 6 Screws K550563-10 6 Screws K550461-10 6 Positioning pin Columns K551249 2 Adjustable receiver bushing, 8H7 bore K551249 2 Adjustable location pin with M6 thread. K550557-10 16 Headless screw 25,0 mm K550592-10 16 Headless screw 20,0 mm K551236 4 Location pin eco-fix profix g20x25mm K551237 4 Location pin eco-fix profix g20x25mm K551238 4 Location pin eco-fix profix g20x25mm K551239 4 Location pin eco-fix profix g20x100mm K551239 4 Location pin eco-fix profix g20x100mm K551239 4 Location pin eco-fix profix g20x100mm K551240 3 Location pin eco-fix profix g20x100mm K551240 3 Location pin eco-fix profix g20x100mm K551240 3 Receiver bracket M6 L=100 K551247 2 Receiver bracket eco-fix profix g20x100mm K551247 2 Receiver bracket eco-fix profix g20x100mm K551247 2 Receiver bracket eco-fix profix g20x100mm K551248 1 Receiver bracket eco-fix profix g20x100mm	K551158	8	Sliding block M6 multiflex profile
K551158 16 Sliding block M6 multiflex profile K550461-10 16 Positioning pin K550563-10 16 Screws 3-point set-up K551280 2 Adjustable foot for multiflex profile K551281 3 Fixed foot for multiflex profile K550563-10 5 Screws Build up Components Sliding block M6 multiflex profile K5502620 1 Clamp lever Build-up plates K550120 3 End plate 100 (Fl. 50x25x100) K551128 6 Sliding block M6 multiflex profile Screws K550563-10 3 End plate 100 (Fl. 50x25x100) K550461-10 6 Positioning pin Columns K551041 2 Adjustable receiver bushing, 8H7 bore K551249 2 Adjustable location pin with M6 thread. K550557-10 16 Headless screw 25,	Angles		
K550461-10 16 Positioning pin K550563-10 16 Screws 3-point set-up K551280 2 Adjustable foot for multiflexprofile K551281 3 Fixed foot for multiflexprofile K551158 5 Sliding block M6 multiflexprofile K550563-10 5 Screws Build up Components Slider components K550957-10 1 Slider element K502620 1 Clamp lever Build-up plates K551120 3 End plate 100 (Fl. 50x25x100) K551128 6 Sliding block M6 multiflexprofile K550563-10 6 Screws K55064-10 6 Positioning pin Columns K551041 2 Adjustable receiver bushing, 8H7 bore K551249 2 Adjustable location pin with M6 thread. K550557-10 16 Headless screw 25,0 mm K551236 4 Location pin eco-fixplus Ø20,0 x 13,0mm. K551237	K550509-10	4	Angle 100/100 f. right-angled connection
K550563-10 16 Screws 3-point set-up K551280 2 Adjustable foot for multiflex profile K551281 3 Fixed foot for multiflex profile K551158 5 Sliding block M6 multiflex profile K550563-10 5 Screws Build up Components Slider element K502620 1 Clamp lever Build-up plates K551120 3 End plate 100 (Fl. 50x25x100) K551158 6 Sliding block M6 multiflex profile K55063-10 6 Screws K550461-10 6 Positioning pin Columns K551249 2 Adjustable receiver bushing, 8H7 bore K551249 2 Adjustable location pin with M6 thread. K550557-10 16 Headless screw 25,0 mm K550592-10 16 Headless screw 20,0 mm K551236 4 Location pin eco-fix plus Ø20,0 x 13,0mm. K551237 4 Location pin eco-fix plus Ø20x25mm	K551158	16	Sliding block M6 multiflex ^{profile}
Spoint set-up	K550461-10	16	Positioning pin
K551280 2 Adjustable foot for multiflex profile K551281 3 Fixed foot for multiflex profile K551158 5 Sliding block M6 multiflex profile K550563-10 5 Screws Build up Components K550957-10 1 Slider element K5002620 1 Clamp lever Build-up plates K551120 3 End plate 100 (Fl. 50x25x100) K551158 6 Sliding block M6 multiflex profile K550563-10 6 Screws K550461-10 6 Positioning pin Columns K551249 2 Adjustable receiver bushing, 8H7 bore K551249 2 Adjustable location pin with M6 thread. K550557-10 16 Headless screw 25,0 mm K551236 4 Location pin eco-fix plus Ø20,0 x 13,0mm. K551237 4 Location pin eco-fix plus Ø20x25mm K551238 4 Location pin eco-fix plus Ø20x25mm K551240 3 Location pin eco-fix plus Ø20x50mm K551240 3	K550563-10	16	Screws
Siding block M6 multiflex	3-point set-up		
K551158 5 Sliding block M6 multiflex profile K550563-10 5 Screws Build up Components K550957-10 1 Slider element K502620 1 Clamp lever Build-up plates K551120 3 End plate 100 (Fl. 50x25x100) K551158 6 Sliding block M6 multiflex profile K55063-10 6 Screws K550461-10 6 Positioning pin Columns K551061 2 Adjustable receiver bushing, 8H7 bore K551249 2 Adjustable location pin with M6 thread. K551249 2 Adjustable location pin with M6 thread. K551249 2 Adjustable location pin with M6 thread. K551236 4 Location pin eco-fix plus Ø20,0 x 13,0mm. K551236 4 Location pin eco-fix plus Ø20x25mm K551237 4 Location pin eco-fix plus Ø20x25mm K551240	K551280	2	Adjustable foot for multiflex profile
Screws	K551281	3	Fixed foot for multiflex profile
Slider components	K551158	5	Sliding block M6 multiflex profile
Slider components K550957-10 1 Slider element K502620 1 Clamp lever Build-up plates K551120 3 End plate 100 (Fl. 50x25x100) K551158 6 Sliding block M6 multiflex profile K550563-10 6 Screws K550461-10 6 Positioning pin Columns K551061 2 Adjustable receiver bushing, 8H7 bore K551249 2 Adjustable location pin with M6 thread. K550557-10 16 Headless screw 25,0 mm K550592-10 16 Headless screw 20,0 mm K551236 4 Location pin eco-fix plus Ø20,0 x 13,0mm. K551237 4 Location pin eco-fix plus Ø20x25mm K551238 4 Location pin eco-fix plus Ø20x250mm K551240 3 Location pin eco-fix plus Ø20x100mm K550345 2 Receiver bracket M6 L=100 K551246 2 Receiver bracket eco-fix plus L=120mm K551247 2 Receiver bracket eco-fix plus L=120mm	K550563-10	5	Screws
Slider components K550957-10 1 Slider element K502620 1 Clamp lever Build-up plates K551120 3 End plate 100 (Fl. 50x25x100) K551158 6 Sliding block M6 multiflex profile K550563-10 6 Screws K550461-10 6 Positioning pin Columns K551061 2 Adjustable receiver bushing, 8H7 bore K551249 2 Adjustable location pin with M6 thread. K550557-10 16 Headless screw 25,0 mm K550592-10 16 Headless screw 20,0 mm K551236 4 Location pin eco-fix plus Ø20,0 x 13,0mm. K551237 4 Location pin eco-fix plus Ø20x25mm K551238 4 Location pin eco-fix plus Ø20x250mm K551240 3 Location pin eco-fix plus Ø20x100mm K550345 2 Receiver bracket M6 L=100 K551246 2 Receiver bracket eco-fix plus L=120mm K551247 2 Receiver bracket eco-fix plus L=120mm	Build up Comp	onents	
Section Clamp lever			
Build-up plates K551120 3	K550957-10	1	Slider element
K551120 3 End plate 100 (Fl. 50x25x100) K551158 6 Sliding block M6 multiflex profile K55063-10 6 Screws K550461-10 6 Positioning pin Columns K551061 2 Adjustable receiver bushing, 8H7 bore K551249 2 Adjustable location pin with M6 thread. K550557-10 16 Headless screw 25,0 mm K550592-10 16 Headless screw 20,0 mm K551236 4 Location pin eco-fix policy Ø20,0 x 13,0mm. K551237 4 Location pin eco-fix policy Ø20x25mm K551238 4 Location pin eco-fix policy Ø20x25mm K551239 4 Location pin eco-fix policy Ø20x100mm K551240 3 Location pin eco-fix policy Ø20x100mm K550345 2 Receiver bracket M6 L=100 K551246 2 Receiver bracket eco-fix policy L=120mm K551247 2 Receiver bracket eco-fix policy L=120mm K551248 1 Receiver bracket eco-fix policy L=120mm	K502620	1	Clamp lever
K551158 6 Sliding block M6 multiflexprofile K550563-10 6 Screws K550461-10 6 Positioning pin Columns K551061 2 Adjustable receiver bushing, 8H7 bore K551249 2 Adjustable location pin with M6 thread. K550557-10 16 Headless screw 25,0 mm K550592-10 16 Headless screw 20,0 mm K551236 4 Location pin eco-fixplus Ø20x0 x 13,0mm. K551237 4 Location pin eco-fixplus Ø20x25mm K551238 4 Location pin eco-fixplus Ø20x100mm K551239 4 Location pin eco-fixplus Ø20x100mm K551240 3 Location pin eco-fixplus Ø8H7 Brackets K550345 2 Receiver bracket M6 L=100 K551246 2 Receiver bracket eco-fixplus L=120mm K551247 2 Receiver bracket eco-fixplus L=120mm K551248 1 Receiver bracket eco-fixplus L=170mm	Build-up plate	S	
K550563-10 6 Screws K550461-10 6 Positioning pin Columns K551061 2 Adjustable receiver bushing, 8H7 bore K551249 2 Adjustable location pin with M6 thread. K550557-10 16 Headless screw 25,0 mm K550592-10 16 Headless screw 20,0 mm K551236 4 Location pin eco-fix ^{plus} Ø20,0 x 13,0mm. K551237 4 Location pin eco-fix ^{plus} Ø20x250mm K551238 4 Location pin eco-fix ^{plus} Ø20x100mm K551239 4 Location pin eco-fix ^{plus} Ø20x100mm K551240 3 Location pin eco-fix ^{plus} Ø20x100mm K551240 3 Location pin eco-fix ^{plus} Ø8H7 Brackets K550345 2 Receiver bracket M6 L=100 K551246 2 Receiver bracket eco-fix ^{plus} L=120mm K551247 2 Receiver bracket eco-fix ^{plus} L=120mm K551248 1 Receiver bracket eco-fix ^{plus} L=170mm	K551120	3	End plate 100 (Fl. 50x25x100)
K550461-10 6 Positioning pin Columns K551061 2 Adjustable receiver bushing, 8H7 bore K551249 2 Adjustable location pin with M6 thread. K550557-10 16 Headless screw 25,0 mm K550592-10 16 Headless screw 20,0 mm K551236 4 Location pin eco-fix plus Ø20,0 x 13,0mm. K551237 4 Location pin eco-fix plus Ø20x25mm K551238 4 Location pin eco-fix plus Ø20x50mm K551239 4 Location pin eco-fix plus Ø20x100mm K551240 3 Location pin eco-fix plus Ø20x100mm K551240 3 Location pin eco-fix plus Ø20x100mm K550345 2 Receiver bracket M6 L=100 K551246 2 Receiver bracket eco-fix plus L=120mm K551247 2 Receiver bracket eco-fix plus L=120mm K551248 1 Receiver bracket eco-fix plus L=170mm	K551158	6	Sliding block M6 multiflex profile
Columns K551061 2 Adjustable receiver bushing, 8H7 bore K551249 2 Adjustable location pin with M6 thread. K550557-10 16 Headless screw 25,0 mm K550592-10 16 Headless screw 20,0 mm K551236 4 Location pin eco-fix Plus Ø20,0 x 13,0mm. K551237 4 Location pin eco-fix Plus Ø20x250mm K551238 4 Location pin eco-fix Plus Ø20x50mm K551239 4 Location pin eco-fix Plus Ø20x100mm K551240 3 Location pin eco-fix Plus Ø20x100mm K551240 3 Location pin eco-fix Plus Ø20x100mm K550345 2 Receiver bracket M6 L=100 K551246 2 Receiver bracket eco-fix Plus E-120mm K551247 2 Receiver bracket eco-fix Plus L=120mm K551248 1 Receiver bracket eco-fix Plus L=170mm	K550563-10	6	Screws
K551061 2 Adjustable receiver bushing, 8H7 bore K551249 2 Adjustable location pin with M6 thread. K550557-10 16 Headless screw 25,0 mm K550592-10 16 Headless screw 20,0 mm K551236 4 Location pin eco-fix ^{plus} Ø20,0 x 13,0mm. K551237 4 Location pin eco-fix ^{plus} Ø20x25mm K551238 4 Location pin eco-fix ^{plus} Ø20x50mm K551239 4 Location pin eco-fix ^{plus} Ø20x100mm K551240 3 Location pin eco-fix ^{plus} Ø8H7 Brackets K550345 2 Receiver bracket M6 L=100 K551246 2 Receiver bracket eco-fix ^{plus} M6 L=70mm K551247 2 Receiver bracket eco-fix ^{plus} L=120mm K551248 1 Receiver bracket eco-fix ^{plus} L=170mm	K550461-10	6	Positioning pin
K551249 2 Adjustable location pin with M6 thread. K550557-10 16 Headless screw 25,0 mm K550592-10 16 Headless screw 20,0 mm K551236 4 Location pin eco-fix ^{plus} Ø20,0 x 13,0mm. K551237 4 Location pin eco-fix ^{plus} Ø20x25mm K551238 4 Location pin eco-fix ^{plus} Ø20x50mm K551239 4 Location pin eco-fix ^{plus} Ø20x100mm K551240 3 Location pin eco-fix ^{plus} Ø8H7 Brackets K550345 2 Receiver bracket M6 L=100 K551246 2 Receiver bracket eco-fix ^{plus} M6 L=70mm K551247 2 Receiver bracket eco-fix ^{plus} L=120mm K551248 1 Receiver bracket eco-fix ^{plus} L=170mm	Columns		
K550557-10 16 Headless screw 25,0 mm K550592-10 16 Headless screw 20,0 mm K551236 4 Location pin eco-fix plus Ø20,0 x 13,0mm. K551237 4 Location pin eco-fix plus Ø20x25mm K551238 4 Location pin eco-fix plus Ø20x50mm K551239 4 Location pin eco-fix plus Ø20x100mm K551240 3 Location pin eco-fix plus Ø8H7 Brackets K550345 2 Receiver bracket M6 L=100 K551246 2 Receiver bracket eco-fix plus M6 L=70mm K551247 2 Receiver bracket eco-fix plus L=120mm K551248 1 Receiver bracket eco-fix plus L=170mm	K551061	2	Adjustable receiver bushing, 8H7 bore
K550592-10 16 Headless screw 20,0 mm K551236 4 Location pin eco-fix plus Ø20,0 x 13,0mm. K551237 4 Location pin eco-fix plus Ø20x25mm K551238 4 Location pin eco-fix plus Ø20x50mm K551239 4 Location pin eco-fix plus Ø20x100mm K551240 3 Location pin eco-fix plus Ø8H7 Brackets K550345 2 Receiver bracket M6 L=100 K551246 2 Receiver bracket eco-fix plus M6 L=70mm K551247 2 Receiver bracket eco-fix plus L=120mm K551248 1 Receiver bracket eco-fix plus L=170mm	K551249	2	Adjustable location pin with M6 thread.
K551236 4 Location pin eco-fix ρ ^{lus} Ø20,0 x 13,0mm. K551237 4 Location pin eco-fix ρ ^{lus} Ø20x25mm K551238 4 Location pin eco-fix ρ ^{lus} Ø20x50mm K551239 4 Location pin eco-fix ρ ^{lus} Ø20x100mm K551240 3 Location pin eco-fix ρ ^{lus} Ø8H7 Brackets K550345 2 Receiver bracket M6 L=100 K551246 2 Receiver bracket eco-fix ρ ^{lus} M6 L=70mm K551247 2 Receiver bracket eco-fix ρ ^{lus} L=120mm K551248 1 Receiver bracket eco-fix ρ ^{lus} L=170mm	K550557-10	16	Headless screw 25,0 mm
K551237 4 Location pin eco-fix ^{plus} ø20x25mm K551238 4 Location pin eco-fix ^{plus} ø20x50mm K551239 4 Location pin eco-fix ^{plus} ø20x100mm K551240 3 Location pin eco-fix ^{plus} ø8H7 Brackets K550345 2 Receiver bracket M6 L=100 K551246 2 Receiver bracket eco-fix ^{plus} M6 L=70mm K551247 2 Receiver bracket eco-fix ^{plus} L=120mm K551248 1 Receiver bracket eco-fix ^{plus} L=170mm	K550592-10	16	Headless screw 20,0 mm
K551238 4 Location pin eco-fixelus Ø20x50mm K551239 4 Location pin eco-fixelus Ø20x100mm K551240 3 Location pin eco-fixelus Ø8H7 Brackets K550345 2 Receiver bracket M6 L=100 K551246 2 Receiver bracket eco-fixelus M6 L=70mm K551247 2 Receiver bracket eco-fixelus L=120mm K551248 1 Receiver bracket eco-fixelus L=170mm	K551236	4	Location pin eco-fix Ø20,0 x 13,0mm.
K551239 4 Location pin eco-fix polus Ø20x100mm K551240 3 Location pin eco-fix polus Ø8H7 Brackets K550345 2 Receiver bracket M6 L=100 K551246 2 Receiver bracket eco-fix polus M6 L=70mm K551247 2 Receiver bracket eco-fix polus L=120mm K551248 1 Receiver bracket eco-fix polus L=170mm	K551237	4	Location pin eco-fix ^{plus} ø20x25mm
K551240 3 Location pin eco-fix ^{plus} ø8H7 Brackets K550345 2 Receiver bracket M6 L=100 K551246 2 Receiver bracket eco-fix ^{plus} M6 L=70mm K551247 2 Receiver bracket eco-fix ^{plus} L=120mm K551248 1 Receiver bracket eco-fix ^{plus} L=170mm	K551238	4	Location pin eco-fix ^{plus} ø20x50mm
Brackets K550345 2 Receiver bracket M6 L=100 K551246 2 Receiver bracket eco-fix palus M6 L=70mm K551247 2 Receiver bracket eco-fix palus L=120mm K551248 1 Receiver bracket eco-fix palus L=170mm	K551239	4	Location pin eco-fix ^{plus} ø20x100mm
K550345 2 Receiver bracket M6 L=100 K551246 2 Receiver bracket eco-fix plus M6 L=70mm K551247 2 Receiver bracket eco-fix plus L=120mm K551248 1 Receiver bracket eco-fix plus L=170mm	K551240	3	Location pin eco-fix ^{plus} ø8H7
K551246 2 Receiver bracket eco-fix** M6 L=70mm K551247 2 Receiver bracket eco-fix** L=120mm K551248 1 Receiver bracket eco-fix** L=170mm	Brackets		
K551247 2 Receiver bracket eco-fix** L=120mm K551248 1 Receiver bracket eco-fix** L=170mm	K550345	2	Receiver bracket M6 L=100
K551248 1 Receiver bracket eco-fix ^{plus} L=170mm	K551246	2	Receiver bracket eco-fix ^{plus} M6 L=70mm
	K551247	2	Receiver bracket eco-fix ^{plus} L=120mm
K550605-10 3 Receiver bracket with pin hole L = 100 mm	K551248	1	Receiver bracket eco-fix ^{plus} L=170mm
	K550605-10	3	Receiver bracket with pin hole L = 100 mm
	b		

Part No.	Qty.	Part name
Positioning Co	omponents	
K550335-10	3	Connector with 8 mm fitting bore.
K550058	2	V-anvil insert ø 20 mm
K550248	1	Backsquare insert ø 20 mm
K550365	2	Cone receiver insert ø 20 mm
K551072	2	Sphere top insert ø 20 mm
K550000	2	Straight pin stopper d=8mm L=30mm
K550001	2	Straight pin stopper d=8mm L=50mm
K550002	2	Straight pin stopper d=8mm L= 65mm
K550003	2	Straight pin stopper d=8mm L=80mm
Clamping Con	nponents	
K550554	2	Spring clip bore $\emptyset = 8 \text{ mm L} = 40 \text{ mm}$
K550279	2	Spring clip bore $\emptyset = 8 \text{ mm L} = 60 \text{ mm}$
K550716	4	Straight pin for spring clips ø 12 mm
K551242	2	Magnet receiver
K550009-10	2	Toggle clamp M8
K550012-10	2	Pressure spindle M8, L = 80,0 mm
K550522-10	2	Fastening element for toggle clamps
K550536-10	1	Extension Bracket for K550009
Screws		
K550564	20	Screw M 6 x 30mm
K550591	20	Washer 6,4mm x 17mm
Tools		
K551054	1	Double open-ended spanner SW 10-17
K551050	1	Allen key 2 mm
K551051	1	Allen key 3 mm
K551052	1	Allen key 4 mm
K551053	1	Allen key 5 mm
K550367	1	Open-end spanner SW 19
K550131	2	Open-end spanner SW 7
K550130	2	Open-end spanner SW 13
Total qty.	258	















MITUTOYO Pallet Receiver System PRS

The sophisticated Mitutoyo manual pallet receiver system significantly speeds up measuring on coordinate measuring machines as well as on form and vision measuring devices. Workpieces can be exchanged rapidly with the new system.

The pallet system comprises the tried and tested Mitutoyo eco-fix system, a base plate with two handles and three semi-spheres on the bottom. The latter help the measuring staff with quickly and precisely positioning the pallet on the receiver plate prisms fixed to the measuring machine – in just one step. This way, fine adjusting of the position is a thing of the past.

During the measuring process another workpiece can be positioned on a second, identically equipped pallet and placed on the machine as soon as the first workpiece has been measured. This not only guarantees very quick measurement and – therefore – a high workpiece throug put but also, top process safety.

The pallet receiver system even facilitates semi-automatic serial measurements with two possible options:


- 1. A barcode read out by the dedicated reader that identifies the workpiece and starts the corresponding measurement program via the remote manager function of the measurement software. This makes work for the measurement staff extremely easy: place the pallet onto the measuring machine and scan the barcode for initiating the measuring process.
- 2. The all-new RFID chip recognition system FixtureID is even more convenient to use: The attached RFID chip is assigned to an image and code in the dedicated FixtureID software user interface. When it gets in contact to the RFID reader on the receiver pallet, an image of the fixture with the mounted workpiece appears on the screen. If clicked on the image, it triggers the machine software via the remote manager and loads the assigned part program. You are ready to go!

This renders long clicking through menus and folders for starting the measuring unnecessary. Mitutoyo offers a rack system that can hold up to six pallets that can be placed close to the CMM. It will hold the Fixtures prepared for the next measurement. For perfect tidiness in the measuring room and stowing away pallets that are currently not in use Mitutoyo offers customized racks system that can hold all of your fixture pallets, even when equipped with fixtures and workpieces That way, you can build up a fixture archive for all your parts with a repetitive measurement schedule.

The affordable new manual pallet receiver system is perfectly suitable where workpiece throughput shall be boosted although fully automated solutions are not feasible or beyond budget.

- Easy, precise and fast repositioning
- Enhances semi-automatic serial CMM measurement
- Significantly higher measurement throughput
- Stowing rack for perfect workshop tidiness.

In combination with the well-known eco-fix system, the PRS systems ensures, you get the most out of CMM measurement.



Part set-up on pallet






1. Bar code read out







Pallet in repeatable three-point set-up

Spheres mounted on bottom of pallet




Receiver plate mounted on CMM – Datuming process

Prisms mounted on receiver plate



Spheres placed in prisms





2. RFID tag readout



Pallet storage rack










eco-fix pallet receiver Kit S **PRS**



rait No KJJ1210		
Part No.	Qty.	Part name
Base Compon	ents	
Base plate		
K551034	1	Base plate 250 mm x 250 mm
K551032	2	Clamping claw
Build up Com	ponents	
Columns		
K551024	1	Location pin ø 12 mm x 13 mm
K551025	1	Location pin ø 12 mm x 25 mm
K551026	1	Location pin ø 12 mm x 50 mm
K551027	1	Location pin ø 12 mm x 100 mm
K551028	1	Location pin ø 20 mm x 13 mm
K551029	1	Location pin ø 20 mm x 25 mm
K551030	1	Location pin ø 20 mm x 50 mm
K551031	1	Location pin ø 20 mm x 100 mm
K551040	1	Adjustable location pin ø 20 mm
K551041	1	Adjustable location pin ø 12 mm
K551042	3	Location pin ø 12 mm with bore 6 mm
Brackets		
K551035	1	Receiver bracket small
K551036	1	Receiver bracket large
K551044	1	Receiver bracket L = 90 mm, ø 12 mm
K551045	1	Receiver bracket L = 120 mm, ø 20 mm
K551046	1	Slotted nut for receiver bracket h = 12 mm
K551047	1	Slotted nut for receiver bracket h = 15 mm
Positioning Co	omponents	
K550262	2	V-block mini, ø12mm
K550261	2	Cone receiver mini, ø12 mm
K550250	1	Stopper element mini, ø 6 mm
K550247	1	Back square mini, ø 6 mm
K550888	2	Straight pin ø 6 mm x 20 mm
K550889	2	Straight pin ø 6 mm x 30 mm
K550890	2	Straight pin ø 6 mm x 40 mm
Clamping Con	nponents	
K550716	2	Straight pin with thread, M6 x 75 mm
K550279	1	Spring clip, ø 8 mm, L = 60 mm
K550554	1	Spring clip, ø 8 mm, L = 40 mm
Screws and W	/ashers	
K550563	2	Cylinder head screw M6 x 25 mm
K550110	6	Cylinder head screw M6 x 20 mm
K550591	8	Washer ø 6.4 mm x ø 17 mm

Part No.	Qty.	Part name
Tools		
K551050	1	Allen key 2 mm
K551051	1	Allen key 3 mm
K551052	1	Allen key 4 mm
K551053	1	Allen key 5 mm
K551054	1	Double open-ended spanner 10-17
Receiver Com	ponents	
K551220	1	Loading receiver plate
K551221	3	Ball screw ø10
K551199	1	Pair of handles for eco-fix base plates
Total	64	






eco-fix pallet receiver Kit L **PRS**



rait No K.		1
Part No.	Qty.	Part name
Base Compon	ents	
Base plate		
K551533	1	Base plate 500 mm x 400 mm
K551032	3	Clamping claw
Build up Comp	onents	
Columns	_	
K551024	2	Location pin ø 12 mm x 13 mm
K551025	2	Location pin ø 12 mm x 25 mm
K551026	2	Location pin ø 12 mm x 50 mm
K551027	2	Location pin ø 12 mm x 100 mm
K551028	2	Location pin ø 20 mm x 13 mm
K551029	2	Location pin ø 20 mm x 25 mm
K551030	2	Location pin ø 20 mm x 50 mm
K551031	2	Location pin ø 20 mm x 100 mm
K551040	2	Adjustable location pin ø 20 mm
K551041	2	Adjustable location pin ø 12 mm
K551042	3	Location pin ø 12 mm with bore 6 mm
K551043	3	Location pin ø 20 mm with bore 8 mm
Brackets		
K551035	2	Receiver bracket small
K551036	1	Receiver bracket large
K551044	1	Receiver bracket L = 90 mm, ø 12 mm
K551045	2	Receiver bracket L = 120 mm, ø 20 mm
K551046	1	Slotted nut for receiver bracket h = 12 mm
K551047	2	Slotted nut for receiver bracket h = 15 mm
Positioning Co	•	
K550262	2	V-block mini, ø12mm
K550261	2	Cone receiver mini, ø12 mm
K550250	1	Stopper element mini, ø 6 mm
K550247	1	Back square mini, ø 6 mm
K550058	2	V-block
K550365	2	Cone Receiver
K550982	1	Stopper element
K550248	1	Back square
K550888	2	Straight pin ø 6 mm x 20 mm
K550889	2	Straight pin ø 6 mm x 30 mm
K550890	2	Straight pin ø 6 mm x 40 mm
K550000	2	Straight pin ø 8 mm x 30 mm
K550001	2	Straight pin ø 8 mm x 50 mm
K550002	2	Straight pin ø 8 mm x 65 mm
		J .

Part No.	Qty.	Part name
Clamping Com	ponents	
K550716	3	Straight pin with thread, M6 x 75 mm
K550279	2	Spring clip, ø 8 mm, L = 60 mm
K550554	1	Spring clip, ø 8 mm, L = 40 mm
Screws and W	ashers	
K550563	6	Cylinder head screw M6 x 25 mm
K550110	6	Cylinder head screw M6 x 20 mm
K550591	12	Washer ø 6.4 mm x ø 17 mm
Tools		
K551050	1	Allen key 2 mm
K551051	1	Allen key 3 mm
K551052	1	Allen key 4 mm
K551053	1	Allen key 5 mm
K551054	1	Double open-ended spanner 10-17
Receiver Com	onents	
K551220	1	Loading receiver plate
K551221	3	Ball screw ø10
K551199	1	Pair of handles for eco-fix base plates
Total	103	







Extension kits for Pallet Receiver System PRS

Set of handles for eco-fix base plates and Ball screws



Loading receiver plate set for manual eco-fix loading system



Part No.: K551216

Part No.	Qty.	Part name
Receiver Com	ponents	
K551221	3	Ball screw ø10
K551199	1	Pair of handles for eco-fix base plates
Total	4	

Part No.: K551217

Part No.	Qty.	Part name
Receiver Components		
K551220	1	Loading receiver plate
K551221	3	Ball screw ø10
K551199	1	Pair of handles for eco-fix base plates
Total	5	

Fixture ID RFID fixture recognition







The all-new RFID chip recognition system **FixtureID** takes ease of use and application security a wide step further. It literally takes only a few minutes to prepare the system and add great value to your process safety.

Part No.: K810313 FixtureID kit

Part No.:	Description			Quantity
	FixtureID Software	on USB stick		1 pc.
	Ethernet device configuration software	on USB stick		
	User manual, English language	on USB stick		
	RFID read/write head HF	M12 plug-in connection		1 pc.
	O-Link master with IoT interface, 4 positions	M12 plug-in connection	IP67	1 pc.
	Power Supply 24VDC/1.0A/ww	M12 plug-in connection		1 pc.
K807598	Protective cap	M12		1 pc.
K915481	RFID tag			7 pc.
K913273	Double sided sticker	RFID tag connection		7 pc.
	Screw connection set			1 pc.
	USB Ethernet adapter			1 pc.

Connectivity	
MCOSMOS	Remote manager
FORMTRACEPAK	FORMEio



FixtureID RFID fixture recognition



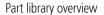
Five easy preparation steps:

- 1. Take photographs of the unmounted and mounted workpiece and load it into the **FixtureID** directory.
- 2. Mount the RFID chip on the bottom side of the eco-fix base pallet.
- 3. Mount the RFID reader on the dedicated area of the pallet receiver plate.
- 4. Assign the RFID chip to the part program in **FixtureID**.
- 5. Assign the **FixtureID** data to the part program in the measuring software.

Now you are ready to start the measurement action most conveniently

- High protection rating for the requirements of harsh industrial environments
- Reliable transmission of part and fixture data to the IT environment








Mounted part view



RFID head mounted on pallet receiver plate



RFID tag mounted on the base plate bottom



Pallet system racks PRS

The eco-fix racks are used to easily store the workpiece equipped 250 x 250 mm eco-fix base plates either beside the CMM while preparing the application or running the measurement process or to store away the mounted jig until it is reused.

The two and four pallet racks can be extended to the desired quantities of pallets to be stored by using the extension kits.

Other pallet dimensions and additional storage locations on request.



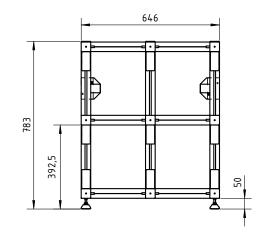
K543826 15 fold 250mm x 250 mm customized pallet rack



Part No.: K551344 Weight 20.000 g

Rack for six pallets
For the loading receiver pallet system
328 mmxx 646 mm x 780 mm
Made of aluminium, profiles



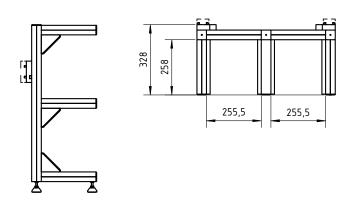




PRODUCT LINES

eco-fix eco-fix^{plus}

Pallet receiver system





Pallet system racks PRS

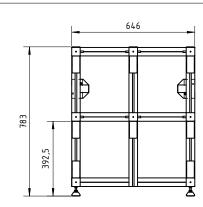
Part No.: K551343

Weight 19.000 g

Rack for four pallets For the loading receiver pallet system 328 mmxx 646 mm x 780 mm

Made of aluminium, profiles





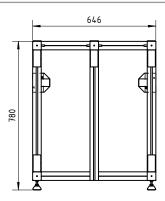
Part No.: K551342 Weight 19.000 g

vveignt 19.000 g

Rack for two pallets For the loading receiver pallet system 328 mmxx 646 mm x 780 mm

Made of aluminium, profiles

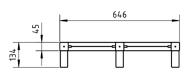




Part No.: K551345 Weight 3.815 g

Extension kit 2 –4 pallets For the loading receiver pallet system



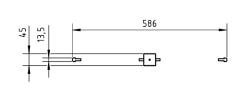


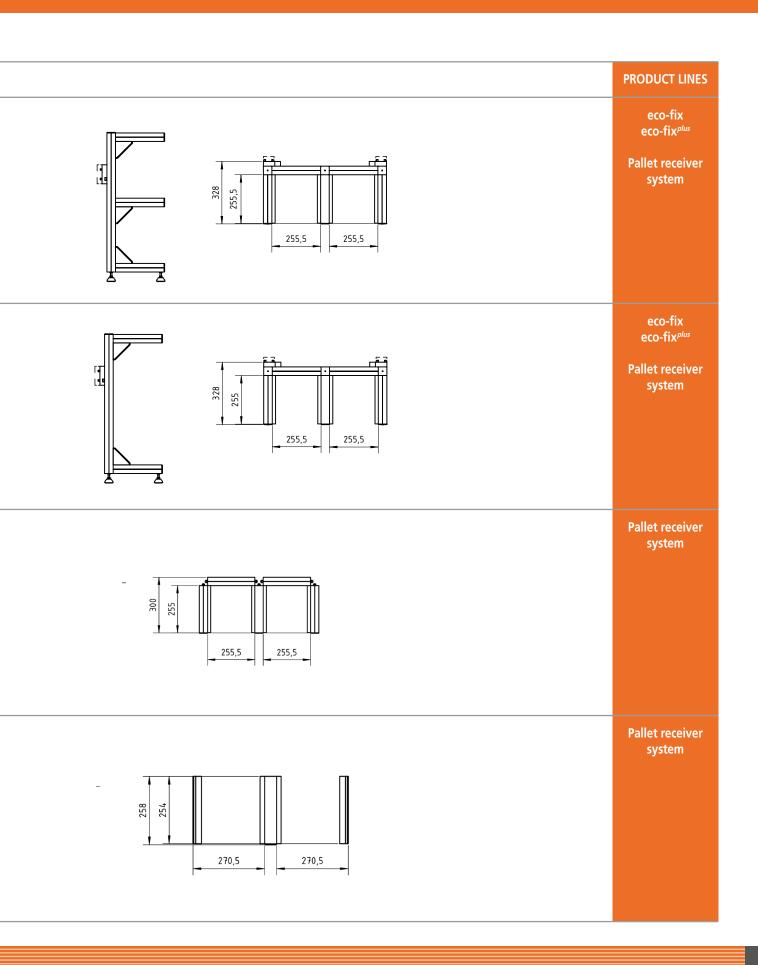
Part No.: K551346

Weight 1.460 g

Extension kit 4 – 6 pallets For the loading receiver pallet system









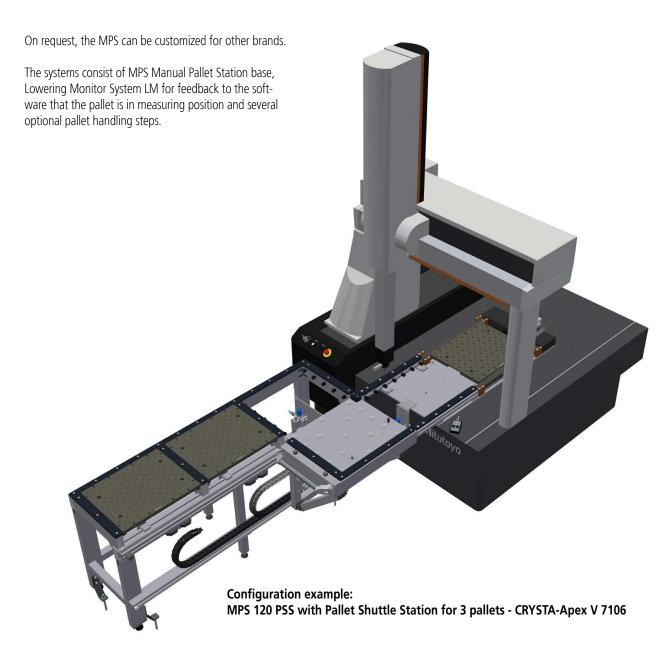
Manual Loading Stations for CMM MPS

Manual loading stations for CMM

For serial measurements with improved efficiency and the handling of heavy workpieces our Manual Pallet loading System, MPS is the serious option.

The stations are available as a standard solution for the following Mitutoyo frame sizes for the according MiStar, CRYSTA-Apex V and STRATO-Apex models:

	Available frame siz	zes
555	544	574
	776	7106
9106	9166	9206
9108	9168	9208
121210	122010	123010



Configuration will start at the pallet dimension and properties:

2 base plate variations are available in 3 dimensions each – all prepared with cone bushing inserts for the according 3-point set-up on the MPS frame. See also page 12

Threaded base plates for the use with our modular fixturing systems eco-fix and eco-fix and eco-fix and non-threaded system base plates for full fixturing customization. The customization can be requested at Mitutoyo or done by the customer.

I	Pallet type	Available Sizes	Thicknesss	Maximum load
	60	250 x 250 mm	25 mm	60 kg
	120	500 x 400 mm	25 mm	120 kg
	250	600 x 600 mm	25 mm	250 ka



Pallet bottom with cone bushings





System pallets for customized set-up

MPS Manual Pallet Station Base with 3-point set-up

MPS type	for pallets
MPS 60	250 x 250 mm
MPS 120	500 x 400 mm
MPS 250	600 x 600 mm

Front loading in the centre of the measurement area. Different specification optional





Manual Loading Stations for CMM MPS

Configuration steps - Manual loading stations for CMM

1. Pallet dimension and type

Part No.:	Available Sizes	Thickness	Maximum load	Thread	Thread grid pattern spacing
K551356	250 x 250 mm	25 mm	60kg	M6	25 x 25 mm
K551357	500 x 400 mm	25 mm	120 kg	M6	50 x 50 mm
K551358	600 x 600 mm	25 mm	250 ka	M6	50 x 50 mm

eco-fix^{plus} pallets for set-up of modular fixtures

pacing

eco-fix^{plus} pallets for set-up of modular fixtures

${\bf 2.}$ MPS type according to pallet dimension and machine frame

MPS type	for pallets
MPS 60	250 x 250 mm
MPS 120	500 x 400 mm
MPS 250	600 x 600 mm

3. Pallet set-up option


Name	Description		Number of pallets
PTT	Pallet Transport Trolley	Trolley option with docking unit	1
PST	Pallet Set-up Table	Fixed pallet table option	1
RST	Rotatable Pallet Set-up Table	Fixed rotatable table option	2
PSB	Pallet Station with Ball Rollers	Fixed pallet station option	2, 3, or 4
PSS	Pallet Station with Shuttle transport	Fixed pallet station option	3, 4, or 5



PTT Pallet Transport Trolley



PST Pallet Set-up Table

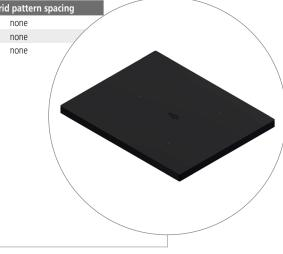


RST Rotatable

ı	Part No.:	Available Sizes	Thickness	Maximum load	Thread	Thread gri
	K551138	250 x 250 mm	25 mm	60kg		
	K551137	500 x 400 mm	25 mm	120 kg		
	K551202	600 x 600 mm	25 mm	250 kg		

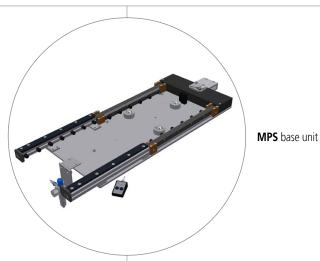
System pallets for customized set-up

Pallet Set-up Table



none none none

System pallets for customized set-up









PSS Pallet Station with Shuttle transport



FixtureBuilder Software

The free of charge software **FixtureBuilder** enables the user to easily plan and set up his CMM fixture in just a few minutes. Repeatable fixturing has never been easier and at a better price performance ratio. **FixtureBuilder** is a software tool that allows users to create virtual clamping fixtures quickly and easily.

Users can choose whether to set the virtual fixture up manually or to allow the software's "AutoMode" to perform the task.

The interactive "AutoMode" operating mode guides the user step by to step to a finalized clamping fixture. Only very few data need to be input, for example the choice of component to be clamped or the position and type of contact and tensioning points. This data is sufficient to enable **FixtureBuilder** to independently create a complete clamping fixture.

FixtureBuilder advantages

- Fixture building by mouse click
- Ideal for online programming with e.g., MiCAT Planner
- Parts list with material overview
- Documented structure
- Assembly instruction for each column
- Alpha numeric column positioning coordinates according to base plate markings
- Automatic weight determination
- Multiple data formats for file data import and export

Import data in

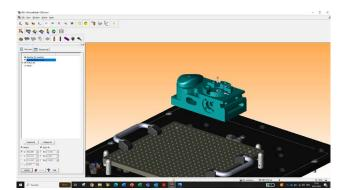
- Acis (*.sat) file format
- Iges (*.igs) file format
- Step (*.stp) file format

Save fixture report in

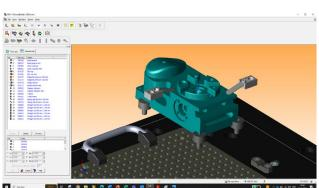
- PDF file format (3D option)
- HTML file format
- CSV file format

Save fixture data in

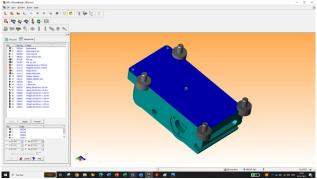
- HOOPS (.hsf) file format
- 3D PDF (.pdf) file format
- ACIS (.sat) file format



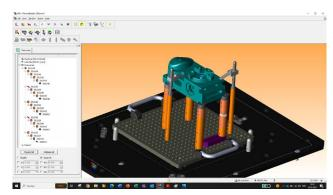
Imported CAD file and choosen base plate



Applied of support points and clamps



Application of support points



Automatically processed fixture

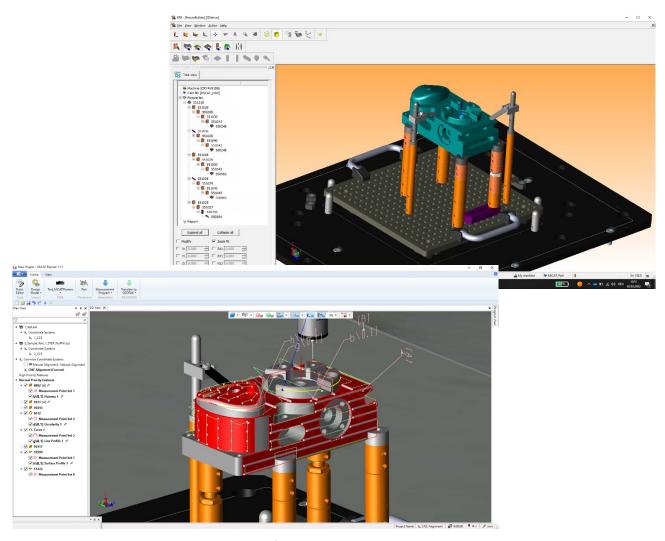


FixtureBuilder software allows data to be imported in Acis (*.sat), Iges (*.igs) and Step (*.stp) formats. The export functions it offers include Hoops file (*.hsf), A, 3d PDF (*.pdf) and Acis Files (*.sat).

Available integrated in Mitutoyo's **MCOSMOS** CMM software, or as a free standalone version, **FixtureBuilder** allows data to be processed in all **MCOSMOS** import formats. The fixture design can be imported into the measuring software, either on its own or complete with component, and thus be used for offline programming of the coordinate measuring machine. The import works too with any compatible 3rd party CMM software.

Online part programming, for e.g., with part program generating software **MiCAT Planner**, is even easier by importing the fixture and part data directly into the software.

A parts list report with assembly instructions is available in various output formats for the assembly of the real fixture created in **FixtureBuilder**. The 3D function in PDF format is especially practical as it allows limitless variations on the view of the fixture model in the PDF document. The virtual design can therefore be examined from all possible views and positions.



Imported Fixture project in MiCAT Planner part programming software



eco-fix Kit Form-S



Part No.	Qty.	Part name
Base Compone		
Base plate		
K551038	1	Base plate ø 150 mm
Build up Comp	onents	
Columns		
K551024	1	Location pin ø 12 mm x 13 mm
K551025	1	Location pin ø 12 mm x 25 mm
K551026	1	Location pin ø 12 mm x 50 mm
K551027	1	Location pin ø 12 mm x 100 mm
K551028	1	Location pin ø 20 mm x 13 mm
K551029	1	Location pin ø 20 mm x 25 mm
K551030	1	Location pin ø 20 mm x 50 mm
K551031	1	Location pin ø 20 mm x 100 mm
K551040	1	Adjustable location pin ø 20 mm
K551041	1	Adjustable location pin ø 12 mm
K551042	3	Location pin ø 12 mm with bore 6 mm
Brackets		
K551035	1	Receiver bracket small
K551036	1	Receiver bracket large
K551044	1	Receiver bracket L = 90 mm, ø 12 mm
K551046	1	Slotted nut for receiver bracket h = 12 mm
Positioning Cor	mponents	
K550262	1	V-block mini, ø12mm
K550261	2	Cone receiver mini, ø12 mm
K550250	1	Stopper element mini, ø 6 mm
K550247	1	Back square mini, ø 6 mm
K550058	1	V-block
K550888	2	Straight pin ø 6 mm x 20 mm
K550889	2	Straight pin ø 6 mm x 30 mm
K550890	2	Straight pin ø 6 mm x 40 mm
Clamping Com	ponents	
K550716	1	Straight pin with thread, M6 x 75 mm
K550279	1	Spring clip, ø 8 mm, L = 60 mm
Screws and Wa	shers	
K550563	6	Cylinder head screw M6 x 25 mm
K550110	8	Cylinder head screw M6 x 20 mm
K550591	1	Washer ø 6.4 mm x ø 17 mm
Tools		
K551050	1	Allen key 2 mm
K551051	1	Allen key 3 mm
K551052	1	Allen key 4 mm
K551053	1	Allen key 5 mm
K551054	1	Double open-ended spanner 10-17
Total qty.	52	





eco-fix Kit Form-L



Part No.: K551134				
Part No.	Qty.	Part name		
Base Components				
Base plate				
K551039	1	Base plate ø 200 mm		
Build up Components				
Columns				
K551024	1	Location pin ø 12 mm x 13 mm		
K551025	1	Location pin ø 12 mm x 25 mm		
K551026	1	Location pin ø 12 mm x 50 mm		
K551027	2	Location pin ø 12 mm x 100 mm		
K551028	2	Location pin ø 20 mm x 13 mm		
K551029	2	Location pin ø 20 mm x 25 mm		
K551030	2	Location pin ø 20 mm x 50 mm		
K551031	1	Location pin ø 20 mm x 100 mm		
K551040	2	Adjustable location pin ø 20 mm		
K551041	1	Adjustable location pin ø 12 mm		
K551042	2	Location pin ø 12 mm with bore 6 mm		
K551043	3	Location pin ø 20 mm with bore 8 mm		
Brackets				
K551035	1	Receiver bracket small		
K551036	1	Receiver bracket large		
K551044	1	Receiver bracket L = 90 mm, ø 12 mm		
K551045	1	Receiver bracket L = 120 mm, ø 20 mm		
K551046	1	Slotted nut for receiver bracket $h = 12 \text{ mm}$		
K551047	1	Slotted nut for receiver bracket $h = 15 \text{ mm}$		
Positioning Components				
K550262	1	V-block mini, ø12mm		
K550261	2	Cone receiver mini, ø12 mm		
K550250	1	Stopper element mini, ø 6 mm		
K550247	1	Back square mini, ø 6 mm		
K550058	1	V-block		
K550365	2	Cone Receiver		
K550982	1	Stopper element		
K550248	1	Back square		
K550888	2	Straight pin ø 6 mm x 20 mm		
K550889	2	Straight pin ø 6 mm x 30 mm		
K550890	2	Straight pin ø 6 mm x 40 mm		
K550000	2	Straight pin ø 8 mm x 30 mm		
K550001	2	Straight pin ø 8 mm x 50 mm		
K550002	2	Straight pin ø 8 mm x 65 mm		
Clamping Components				
K550716	2	Straight pin with thread, M6 x 75 mm		
K550279	2	Spring clip, ø 8 mm, L = 60 mm		



Part No.	Qty.	Part name	
Screws and Washers			
K550563	6	Cylinder head screw M6 x 25 mm	
K550110	12	Cylinder head screw M6 x 20 mm	
K550591	6	Washer ø 6.4 mm x ø 17 mm	
Tools			
K551050	1	Allen key 2 mm	
K551051	1	Allen key 3 mm	
K551052	1	Allen key 4 mm	
K551053	1	Allen key 5 mm	
K551054	1	Double open-ended spanner 10-17	
Total qty.	82		



eco-fix and eco-fixplus Extension Sets

Part No.: K551124

Weight 938 g

Extension set Location pins ø 20 mm



Part No.: K551123

Weight 310 g

Extension set Location pins ø 12 mm



Part No.: K551317

Weight 154 g

Extension set

Turn-swivel joints ø 20 mm



Part No.: K551318

Weight 52 g

Extension set

Turn-swivel joints ø 12 mm



Part No.: K551319

Weight 82 g

Extension set Magnet

ø 20 mm









Part No.: K551320

Weight 21 g

Extension set Magnet

ø 12 mm











Part No.: K551129

Weight 144 g

Extension set Receiver brackets for ø12mm location pins





CONTENT OF EXTENSION SETS			PRODU	
Part No.	Qty.	Part name	eco-	
K551028	5	Location pin ø 20 mm x 13 mm		
K551020	5	Location pin Ø 20 mm x 25 mm		
K551030	5	Location pin ø 20 mm x 50 mm		
K551031	5	Location pin Ø 20 mm x 100 mm		
K551043	5	Location pin Ø 20 mm with hole Ø 8 mm		
K551040	2	Adjustable location pin ø 20 mm		
Total qty.	27	Adjustable location pin y 20 min		
Part No.	Qty.	Part name	есо	
K551024	5	Location pin ø 12 mm x 13 mm		
K551025	5	Location pin Ø 12 mm x 25 mm		
K551026	5	Location pin Ø 12 mm x 50 mm		
K551020	5	Location pin Ø 12 mm x 100 mm		
K551027	5	Location pin ø 12 mm with hole ø 6 mm		
K551042	2	Adjustable location pin ø 12 mm		
Total qty.	2 7	הטןטגנעטוב וטכענוטוו אוווא ווצ וווווו		
Part No.	Qty.	Part name	есо	
K551076	3	Turn-swivel joint ø 20 mm		
Total qty.	3			
Part No. K551075	Qty.	Part name Turn-swivel joint ø 12 mm	есо	
			eco	
K551075 Total qty.	3 3	Turn-swivel joint ø 12 mm		
K551075 Total qty. Part No.	3 3	Turn-swivel joint ø 12 mm		
K551075 Total qty. Part No. K551074	3 3 Q ty. 5	Turn-swivel joint ø 12 mm		
K551075 Total qty. Part No. K551074	3 3	Turn-swivel joint ø 12 mm		
Fart No. K551074 Total qty.	3 3 Qty. 5 5	Turn-swivel joint ø 12 mm Part name Magnetic receiver ø 20 mm	ecc	
Part No. K551074 Total qty. Part No.	3 3 Qty. 5 5	Part name Magnetic receiver ø 20 mm	есс	
Part No. K551074 Total qty. Part No. K551074 Total qty.	3 3 3 Qty. 5 5 5	Turn-swivel joint ø 12 mm Part name Magnetic receiver ø 20 mm	ec	
Part No. K551074 Total qty. Part No.	3 3 Qty. 5 5	Part name Magnetic receiver ø 20 mm	есс	
Part No. K551074 Total qty. Part No. K551074 Total qty. Part No. K551073 Total qty.	3 3 Qty. 5 5 5	Part name Magnetic receiver ø 20 mm Part name Magnetic receiver ø 12 mm	eco	
Part No. K551074 Total qty. Part No. K551074 Total qty. Part No. K551073 Total qty.	3 3 Qty. 5 5 5	Part name Magnetic receiver ø 20 mm Part name Magnetic receiver ø 12 mm Part name	eco	
Part No. K551074 Total qty. Part No. K551074 Total qty. Part No. K551073 Total qty.	3 3 3 Qty. 5 5 5	Part name Magnetic receiver ø 20 mm Part name Magnetic receiver ø 12 mm Part name Receiving bracket L = 90 mm, ø 12 mm	eco	
Part No. K551074 Total qty. Part No. K551074 Total qty. Part No. K551073 Total qty. Part No. K551044 K551035	3 3 3 Qty. 5 5 5	Part name Magnetic receiver ø 20 mm Part name Magnetic receiver ø 12 mm Part name Magnetic receiver ø 12 mm Part name Receiving bracket L = 90 mm, ø 12 mm Receiver bracket small L = 40 mm, M6	eco	
Part No. K551074 Total qty. Part No. K551074 Total qty. Part No. K551073 Total qty.	3 3 3 Qty. 5 5 5	Part name Magnetic receiver ø 20 mm Part name Magnetic receiver ø 12 mm Part name Receiving bracket L = 90 mm, ø 12 mm	eco	



eco-fix and eco-fixplus Extension Sets

Part No.: K551130

Weight 393 g

Extension set Receiver brackets for ø20mm location pins



Part No.: K551126

Weight 139 g

Extension set
Positioning components
ø 12 mm



Part No.: K551127

Weight 514 g

Extension set Positioning components ø 20 mm



Part No.: K551125

Weight 291 g

Extension set Clamping components 1



Part No.: K551321

Weight 520 g

Extension set Straight pins ø 8 mm



Part No.: K551322

Weight 400 g

Extension set Straight pins ø 6 mm

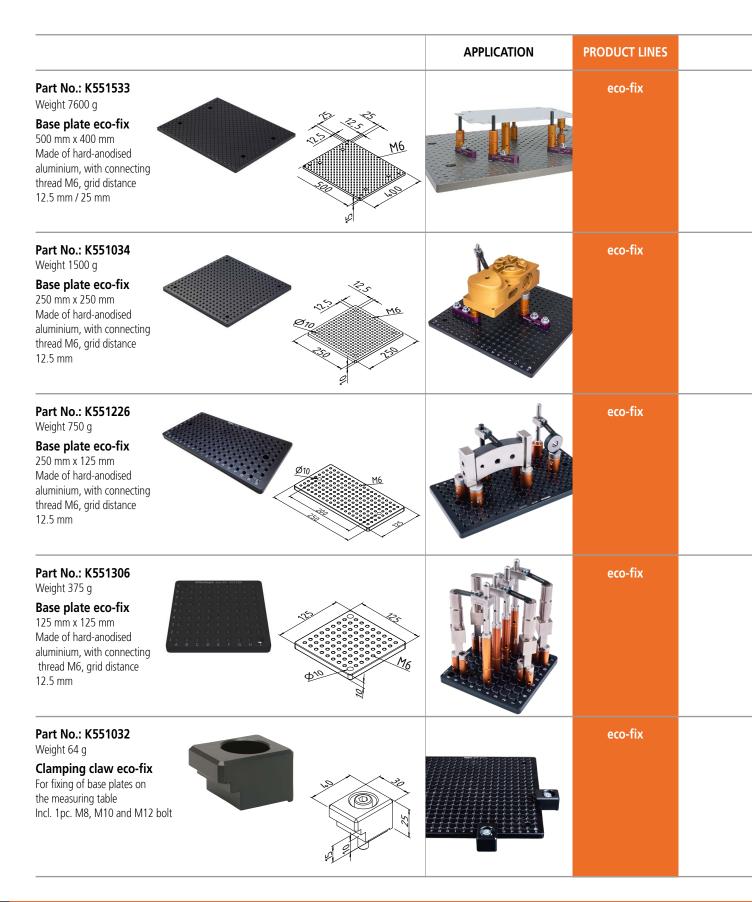




	OF EXTENS	PRODUC	
Part No.	Qty.	Part name	eco
K551045	3	Receiving bracket L = 120 mm, ø 20 mm	
K551045	3	Receiver bracket small L = 70 mm, M6	
K551030	3	Slotted nut h = 15 mm	
Total qty.	9	Stotted flat II = 13 flilli	
rotal qty.			
Part No.	Qty.	Part name	eco
K551069	3	Flat top ø 12 mm	
K550250	3	Stopper element mini ø 12 mm	
K550247	2	Back square mini ø 12 mm	
K550262	2	V-block mini ø 12 mm	
K551071	5	Sphere top ø 12 mm	
K550261	2	Cone receiver mini ø 12 mm	
Total qty.	17		
Part No.	Qty.	Part name	eco
K551028	3	Flat top ø 20 mm	eco-f
K551029	3	Stopper element mini ø 20 mm	
K551030	2	Back square mini ø 20 mm	
K551031	2	V-block mini ø 20 mm	
K551043	5	Sphere top ø 20 mm	
K551040	2	Cone receiver mini ø 20 mm	
Total qty.	17		
Part No.	Qty.	Part name	есо
K550716	5	Straight pin with thread	eco-1
K550554	2	Spring clip, Ø 8 mm L= 40 mm	
K550334	3	Spring clip, Ø 8 mm L= 60 mm	
Total qty.	10	Spring cip, & 6 min E= 66 min	
Part No.	Qty.	Part name	eco
K550000	5	Straight pin ø 8 mm x 30 mm	eco-f
K550001	5	Straight pin ø 8 mm x 50 mm	
K550002	5	Straight pin ø 8 mm x 65 mm	
KEEGGGG	5	Straight pin ø 8 mm x 85 mm	
K550003	20		
I/FFAAAA		Straight pin ø 8 mm x 85 mm	
Total qty.			
Total qty. Part No.	Qty.	Part name Christian in the interest of the in	есо
Part No. K550888	Qty.	Straight pin mini ø 6 mm x 20 mm	eco
Part No. K550888 K550889	Qty. 5 5	Straight pin mini ø 6 mm x 20 mm Straight pin mini ø 6 mm x 40 mm	есо
Part No. K550888	Qty.	Straight pin mini ø 6 mm x 20 mm	есо



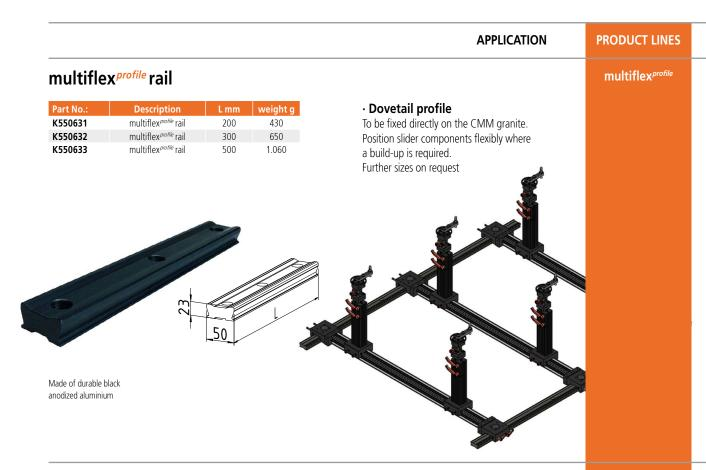
Base plates



PRODUCT LINES APPLICATION Base plates eco-fix plus eco-fix^{plus} Made of hard-anodised aluminium, with connecting **MPS** thread M6, grid distance 25 mm / 50 mm Prepared for 3-point ball support on the CMM. Part No.: Weight K551138 250 25 3.900g K551137 400 25 12.900g 500 K551202 600 25 28.330g MPS compatible Part No.: Weight: eco-fix^{plus} K550936-10 for M10 55g K550937-10 for M8 60g K550475-10 for M12 Clamping claw eco-fix plus For fixing of base plates on the measuring table Part No.: K551038 eco-fix FMI Weight 720 g Base plate ø 152 mm Made of hard-anodised aluminium, to adapt holding fixtures on Mitutoyo turntables for roughness and form measuring machines. Delivered including 3 slotted nuts Ø152 and mounting parts. Part No.: K551039 eco-fix FMI Weight 1300 g Base plate ø 200 mm Made of hard-anodised aluminium, to adapt holding fixtures on Mitutoyo turntables for roughness and form measuring machines. Delivered including 3 slotted nuts and mounting parts. Ø200



Base profiles



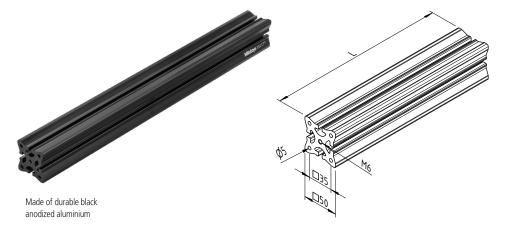
multiflex profile frame

Part No.:	Description	Lmm	weight g
K551176	multiflex profile frame	250	970
K551177	multiflex profile frame	500	1.940
K551178	multiflex profile frame	750	2.910
K551179	multiflex profile frame	1.000	3.880
K551180	multiflex profile frame	1.250	4.850
K551181	multiflex profile frame	1.500	5.990
K551182	multiflex profile frame	2.000	7.990
K551185	multiflex profile frame	2.500	10.990

· 4-fold dovetail profile

· 4-fold T-slot

To be used for cost efficiency in frame building, when the 50 mm grid pattern is not required. Further sizes on request



multiflex^{profile}



multiflexprofile

PRODUCT LINES APPLICATION multiflex profile 50mm grid profile · 4-fold dovetail profile $multiflex^{\textit{profile}}$ · 4-fold T-slot • 50 mm grid profile For the flexible construction of frames Part No. weight g K551107 780 multiflex profile 200 multiflex profile K551108 250 970 with high stability multiflex profile K551109 300 1.550 Further sizes on request K551110 multiflex profile 500 1.940 K551111 multiflex profile 700 2.910 multiflex profile K551112 1.000 3.880 K551113 multiflex profile 1.250 4.850 multiflex profile K551155 1.500 5.990 K551156 multiflex profile 2.000 7.990 multiflex profile K551114 2.500 9.690 Ø12,5 H7 Made of durable black anodized aluminium

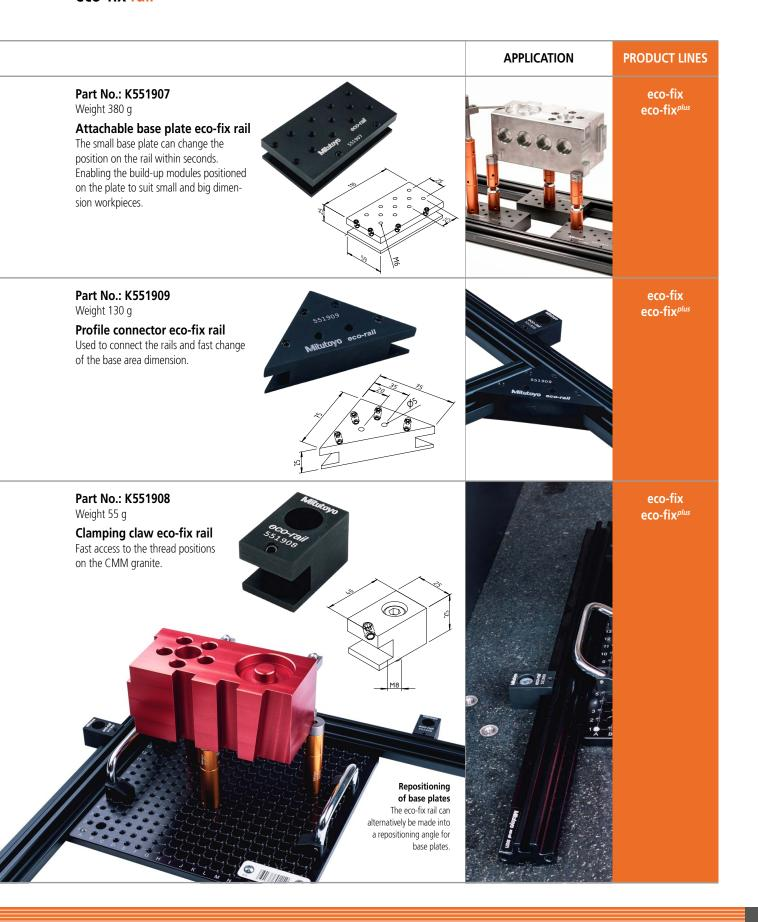


Base profiles



eco-fix · eco-fix^{plus}

eco-fix rail





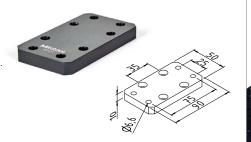
Attachable bases for build-up module connection

Part No.: K551212

Weight 107 g

Adapter plate

Made of hard-anodised Aluminium. Adapter plate for setting up multiflex profile and build-up columns K551213 and K551214 on base plates.



PRODUCT LINES

eco-fix eco-fix^{plus}

Part No.: K551213 L=255mm

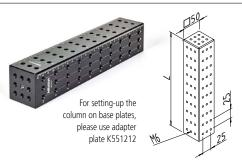
Weight 1600 g

Part No.: K551214 L=505mm

Weight 3150 g

Build up column

Made of hard-anodised aluminium, with connecting threads M6.



eco-fix eco-fixplus

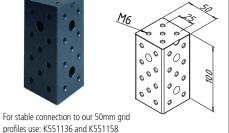
Part No.: K550597

Weight 563 g

Build-up cuboid

For the connection of build-up modules on multiflex profiles and base plates. Can also be used as an alternative to cylindrical build-up columns on the base plate.





eco-fix eco-fixplus

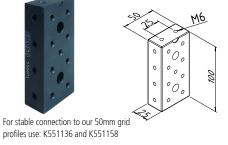
Part No.: K550601

Weight 290 g

Build-up plate

For the connection of build-up modules on multiflex profiles and base plates. Can also be used as an alternative to cylindrical build-up columns on the base plate.







APPLICATION

eco-fix eco-fix^{plus}

Part No.: K551121

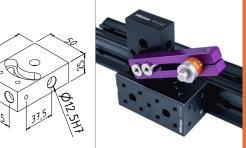
Weight 260 g

Swivel plate for multiflex profile

For the mounting of brackets or columns in any angle in the plane or in the room



For stable connection to our 50mm grid profiles use: 551136 and K551158



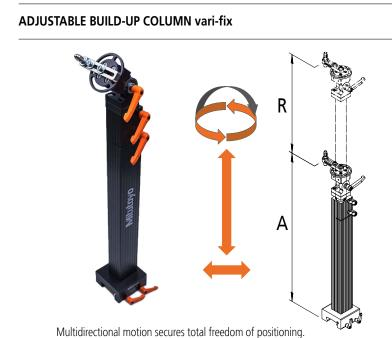
eco-fix eco-fixplus

eco-fix · eco-fix plus · multiflex profile

PRODUCT LINES APPLICATION Part No.: K551119 $multiflex^{\textit{profile}}$ Weight 130 g eco-fix **Terminator 50** eco-fix^{plus} for multiflex profile For the front-end connection of build-up modules For a stable connection to on multiflex profiles. the profile end-face use: K551136 (only on the triple function profile) Part No.: K551120 multiflexprofile Weight 290 g eco-fix **Terminator 100** for multiflex profile eco-fix^{plus} For the front-end connection of build-up modules on multiflex profiles. For a stable connection to the profile end-face use: K551136 (only on the triple function profile) Part No.: K551122 multiflex profile Weight 563 g Ø12,5 H7 eco-fix XYZ adjustment unit eco-fix^{plus} for multiflex profile For fine positioning in 3 axes Front end profile mounting. Part No.: K550957 multiflex profile Weight 450 g slider element Slider unit base plate eco-fix with M6 grid eco-fix^{plus} For free positioning on multiflex profile components, e.g., for the build-up of receiving points.



Attachable bases for build-up module connection

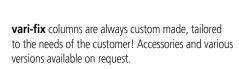


The unique **vari-fix** head allows for almost unlimited attachment and

positioning of build-up modules.

For free and unrestricted orientation of the workpiece in any desired pick-up position and flexible positioning on the multiflex profile.

Part No.:	Description	minimum height mm A	range mm R	adjustable length mm	weight g
K551347	vari-fix column S	427	200	375 - 575	4.200
K551348	vari-fix column M	552	325	500 -825	5.000
K551349	vari-fix column L	677	450	625 - 1075	5.800



The application examples shows multiflex profile frames, that have been enhanced using vari-fix columns to easily set-up complex structured workpieces.







Profile connectors





Accessories for multiflex profile

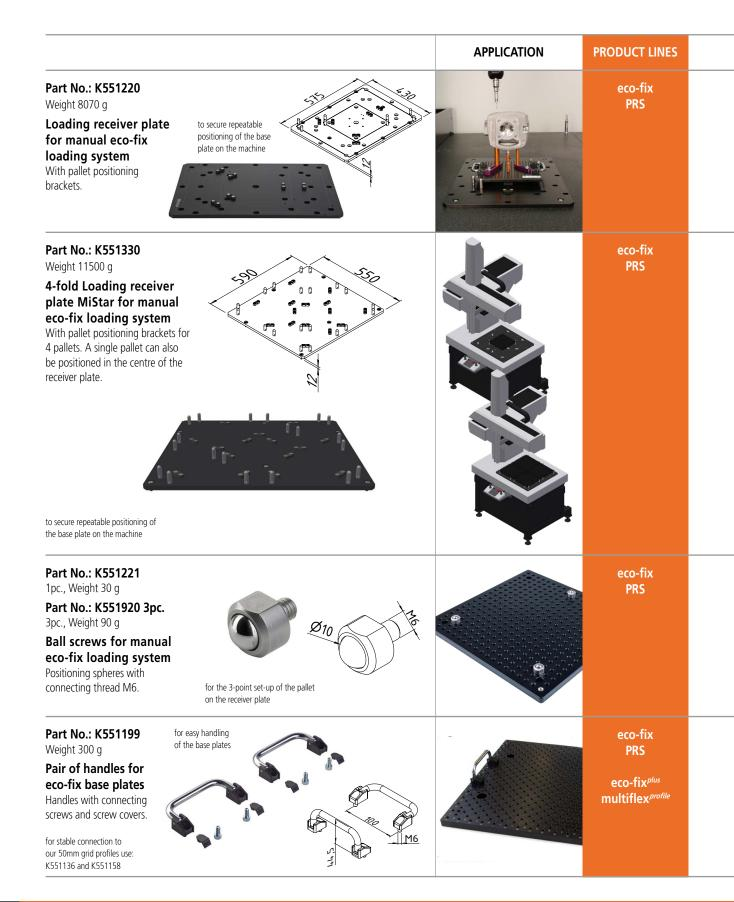


multiflexprofile








Accessories for the Pallet Receiver System PRS



Special base plates for Mitutoyo CMM







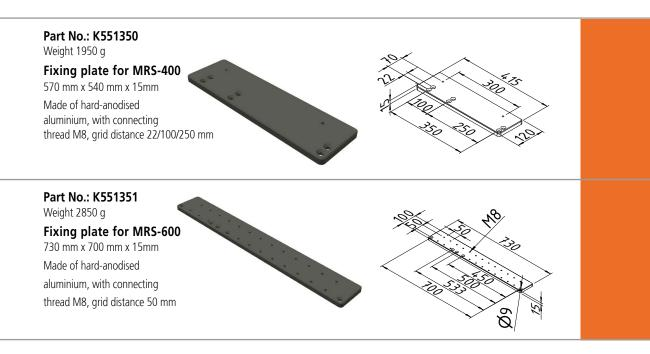
The base plates provide multiple possibilities for fixing fixtures and accessories or even the direct construction of jigs on the CMM.

They are available in different sizes, in the layout specially adapted to the respective Mitutoyo CMM. Depending on the design, the base plates are supplied in 1 to 4 handy segments, which make mounting on the CMM much easier. The basic base plates are designed for direct mounting on the granite tables of the Mitutoyo CMMs. They are precision machined from a high-quality aluminium alloy and provided with a surface finish that makes the base plates extremely durable.

They also protect the valuable granite base of the CMM. The base plates are equipped with fixing threads M6 in a 25mm / 50mm grid to directly position and build-up fixtures for e.g., with the elements from the Mitutoyo modular clamping systems eco-fix and eco-fix^{plus} or also for fixing aids such as chucks, positioning angle or the like. In addition, threads M8 are used to attach CMM accessories such as Measuring balls or stylus rack which are located in the edge area on the base plates.

The MRS fixing plates can be used to mount the stylus rack outside of the base plate area.

Part No.	Measuring range		Plate dimension	СММ	Number of elements	
	Х	Y LxWxD				
K515432			120 x 415 x 15	Fixing plate for MRS- 400	1	
K515433			100 x 730 x 15	Fixing plate for MRS- 600	1	
K551186	500	400	570 x 540 x 15	CRYSTA-Apex S 544	1	
K551307	500	400	600 x 670 x 15	MiStar 555	1	
K551187	500	700	605 x 840 x 15	CRYSTA-Apex S 574	1	
K551190	700	700	830 x 840 x 15	CRYSTA-Apex S 776	2	
K551191	700	1000	815 x 1140 x 15	CRYSTA-Apex S 7106	2	
K551192	900	1000	970 x 1140 x 15	CRYSTA-Apex S 9106/9108	2	
K551193	900	1600	970 x 1740 x 15	CRYSTA-Apex S 9166/9168	3	
K551194	900	2000	970 x 2140 x 15	CRYSTA-Apex S 9206/9208	4	






Special base plates for Mitutoyo CMM

Part No.: K551186

Weight 12770 g

Base plate Christa-Apex 544

570 mm x 540 mm x 15mm Made of hard-anodised aluminium, with connecting thread M6, grid distance 25 mm / 50 mm




Part No.: K551307

Weight 15800 g

Base plate MiStar 555

600 mm x 670 mm x 15mm

Made of hard-anodised aluminium, with connecting thread M6, grid distance 25 mm / 50 mm




Part No.: K551187

Weight 19900 g

Base plate Christa-Apex 574

605 mm x 840 mm x 15mm

Made of hard-anodised aluminium, with connecting thread M6, grid distance 25 mm / 50 mm




Part No.: K551190

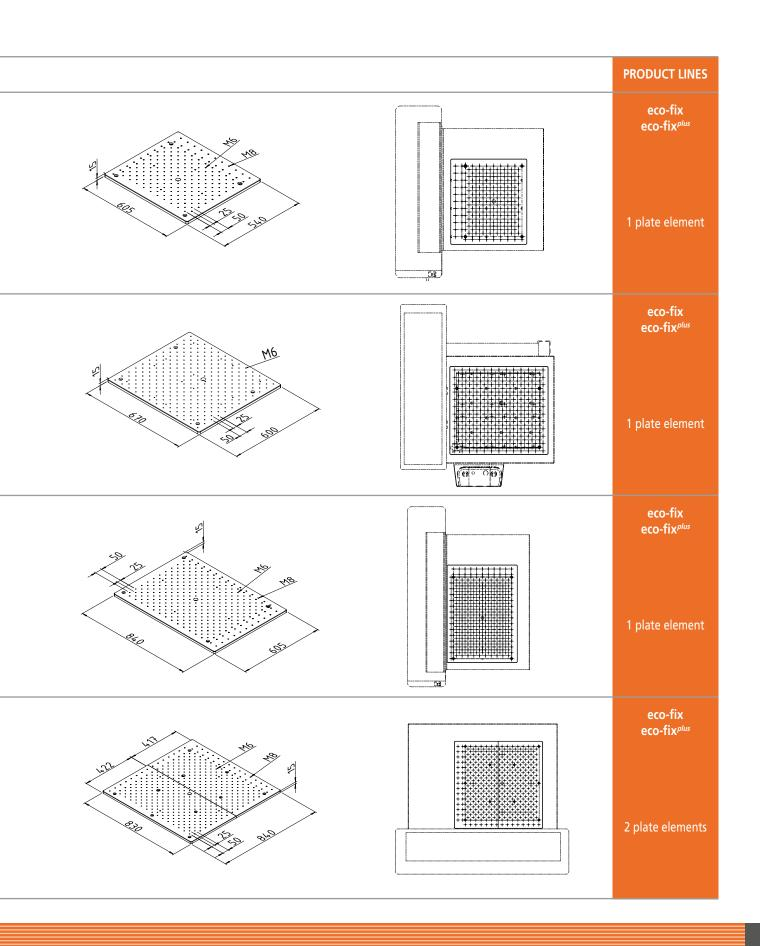
Weight 27400 g

Base plate Christa-Apex 776

830 mm x 840 mm x 15mm

Made of hard-anodised aluminium, with connecting thread M6, grid distance 25 mm / 50 mm








Special base plates for Mitutoyo CMM

Part No.: K551191

Weight 36500 g

Base plate Christa-Apex 7106

815 mm x 1140 mm x 15mm Made of hard-anodised aluminium, with connecting thread M6, grid distance



Part No.: K551192


Weight 43400 g

25 mm / 50 mm

Base plate Christa-Apex 9106/9108

970 mm x 1140 mm x 15mm

Made of hard-anodised aluminium, with connecting thread M6, grid distance 25 mm / 50 mm




Part No.: K551193

Weight 66300 g

Base plate Christa-Apex 9106/9108

970 mm x 1740 mm x 15mm

Made of hard-anodised aluminium, with connecting thread M6, grid distance 25 mm / 50 mm




Part No.: K551194

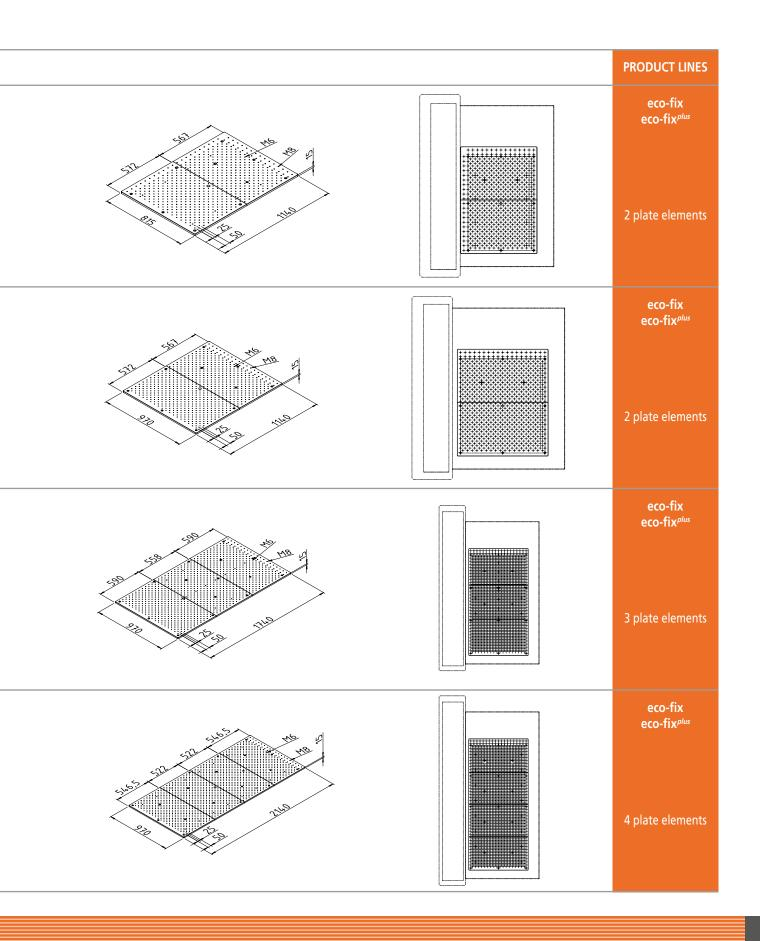
Weight 81500 g

Base plate Christa-Apex 9206/9208

970 mm x 2140 mm x 15mm

Made of hard-anodised aluminium, with connecting thread M6, grid distance 25 mm / 50 mm

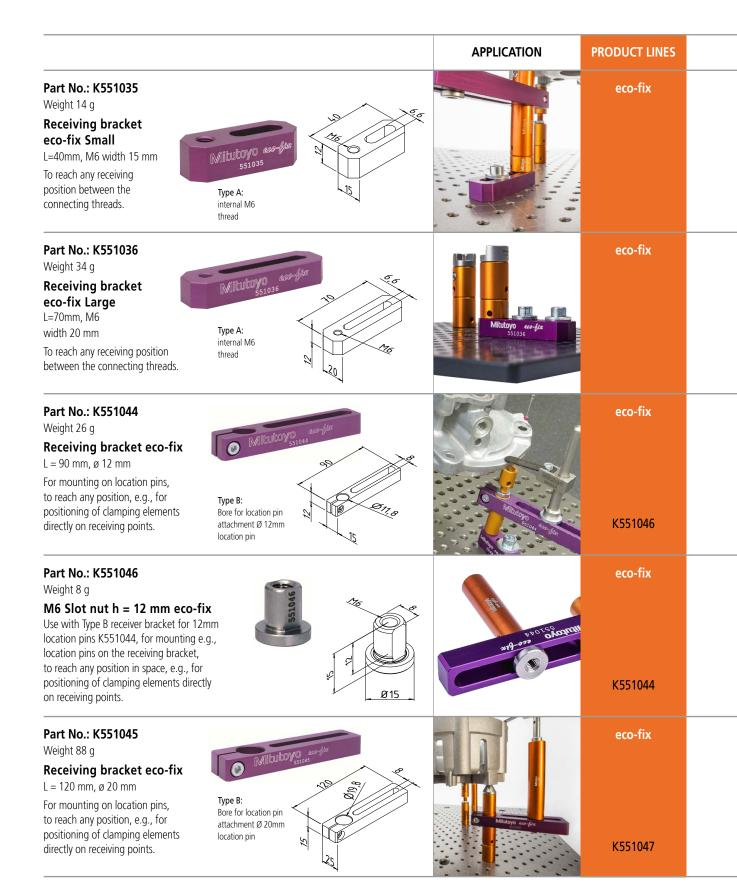






Build-up components

Location pins, receiver brackets and other build-up components



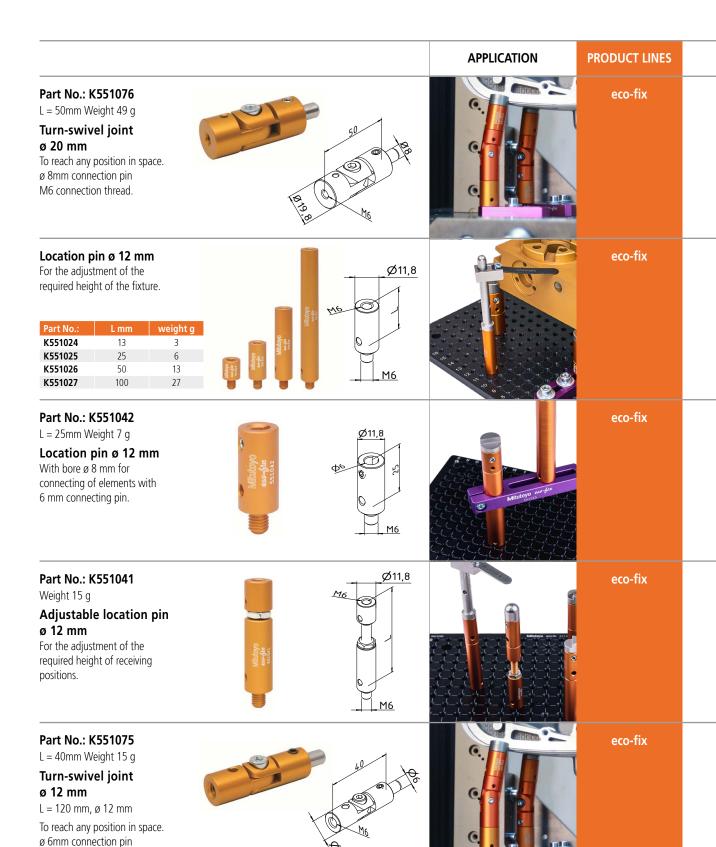
positions.

PRODUCT LINES APPLICATION Part No.: K551047 eco-fix Weight 9 g eco-fix^{plus} M6 Slot nut h = 15 mm eco-fix Use with Type B receiver brackets for 20mm location pins, for mounting e.g., location pins on the receiving bracket, to reach any position in space, e.g., K551045 L = 120 mm Receiving bracket eco-fix Type B for positioning of clamping elements K551247 Receiver bracket eco-fix^{plus} L = 120 mm Type B directly on receiving points. K551248 Receiver bracket eco-fixplus L = 170 mmPart No.: K551227 eco-fix Weight 14 g Receiving bracket M6 To reach any receiving position between the connecting threads. Location pin ø 20 mm eco-fix For the adjustment of the Ø19,8 required height of the fixture Part No.: weight g K551028 13 10 K551029 25 19 K551030 50 39 M6 K551031 100 Part No.: K551043 eco-fix L = 25mm Weight 19 g Ø19,8 Location pin ø 20 mm With bore ø 8 mm for \bigcirc connecting of elements with 6 mm connecting pin. M6 Part No.: K551040 eco-fix Weight 44 g Adjustable location pin ø 20 mm For the adjustment of the required height of receiving

M6



Build-up components



M6 connection thread.





Build-up components



Ø19,8

*Requires screw K550592-10 for M6 connection





Build-up components



PRODUCT LINES APPLICATION Part No.: K550422-10 eco-fix eco-fix^{plus} Weight 20 g Pin connector ø 6 mm eco-fix^{plus} For e.g., as a rotating joint in connection with ø 12 mm location pin K551042. K550557-10 eco-fix^{plus} Part No.: **K550592-10** L = 20 mm, Weight 5 g M6 **K550557-10** L = 25 mm, Weight 6 g Threaded bolt M6 eco-fix plus For the connection of threaded K550592-10 eco-fix^{plus} location pins. Part No.: K551332 eco-fix Weight 150 g eco-fixplus **Articulated stand S** In connection with clamping hand K551336 or mounting brackets for quick and easy positioning of workpieces 00 in the measuring volume of the CMM. Part No.: K551303 eco-fix Weight 460 g eco-fix^{plus} Articulated stand M In connection with clamping hand K551336 or mounting brackets for quick and easy positioning of workpieces **a**(E) in the measuring volume of the CMM. Part No.: K551335 eco-fix Weight 980 g eco-fix^{plus} Articulated stand L Directly mount M6 components or use mounting bracket K551045 for quick and easy positioning of workpieces in the measuring volume of the CMM.



Positioning components

Pins, spherical contact points, prisms and other positioning components

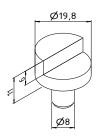
Part No.: K550982

Weight 25 g

Stopper element ø 20 mm

For receiving a workpiece in a defined position.





PRODUCT LINES

eco-fix eco-fix^{plus}

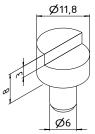
Part No.: K550250 Ø11,8

Weight 8 g

Stopper element ø 12 mm

For receiving a workpiece in a defined position.





eco-fix

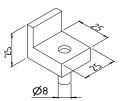
Part No.: K550249

Weight 77 g

Stopper element 25 x 25 mm

For location-defined workpiece mounting.





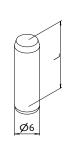
eco-fix eco-fix^{plus}

Straight pin ø 6 mm

To be used as stopper element together with positioning pins with a Ø 6 mm hole.

Part No.:	L mm	weight g
K550888	20	4
K550889	30	7
K550890	40	12







APPLICATION

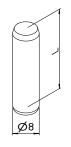
eco-fix

Straight pin ø 8 mm

To be used as stopper element together with positioning pins with a Ø 8 mm hole.

Part No.:	L mm	weight g
K550000	30	12
K550001	50	19
K550002	65	25
K550003	85	30
	00	50





eco-fix eco-fix^{plus}



PRODUCT LINES

eco-fix

eco-fix^{plus}

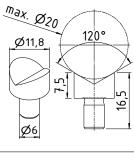


Positioning components

Part No.: K550058 Weight 24 g V-block ø 20 mm For receiving of e.g. rotationally symmetrical parts in a defined position. Part No.: K550262 Weight 7 g V-block ø 12 mm For receiving of e.g.

rotationally symmetrical parts in a defined position.





Max. Ø25

Ø8

Ø19,8



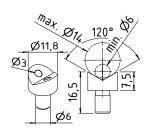


APPLICATION

eco-fix

Part No.: K551251 Weight 100 g Magnetic V-block ø 12 mm For receiving and magnet clamping of e.g. rotationally symmetrical parts in a defined position.





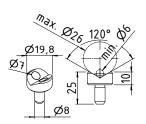


eco-fix eco-fix^{plus}

Part No.: K551250 Weight 100 g Magnetic V-block ø 20 mm

For receiving and magnet clamping of e.g.rotationally symmetrical parts in a defined position.







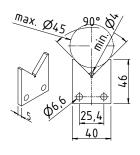
eco-fix

Part No.: K550340 Weight 65 g Support prism 90°

For receiving of e.g. rotationally symmetrical parts in a defined position.

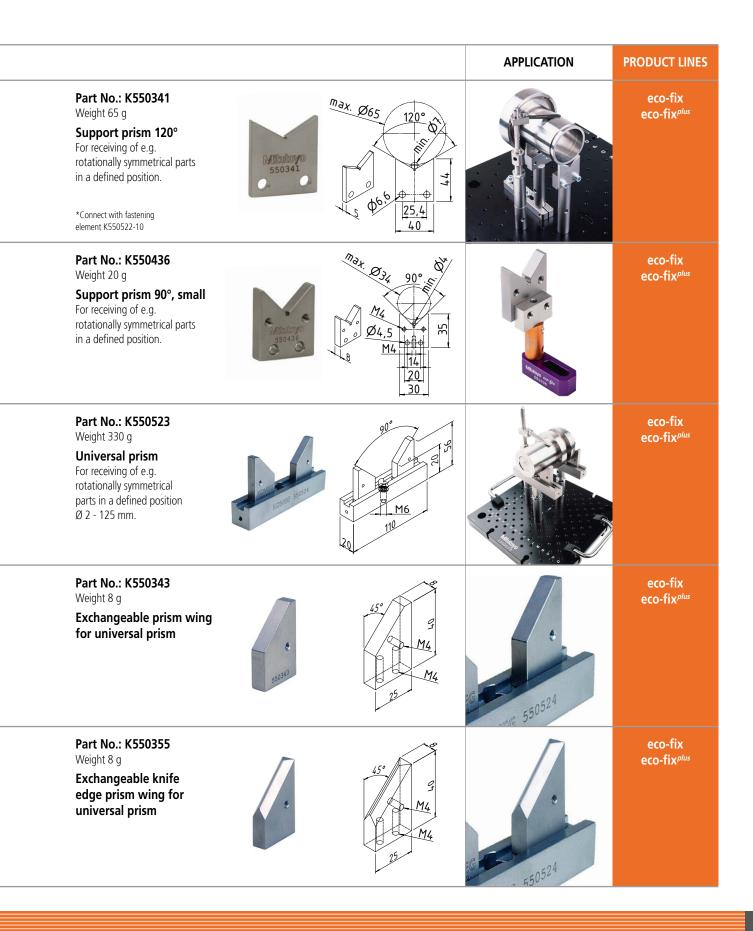
*Connect with fastening element K550522-10







eco-fix eco-fix^{plus}





Positioning components





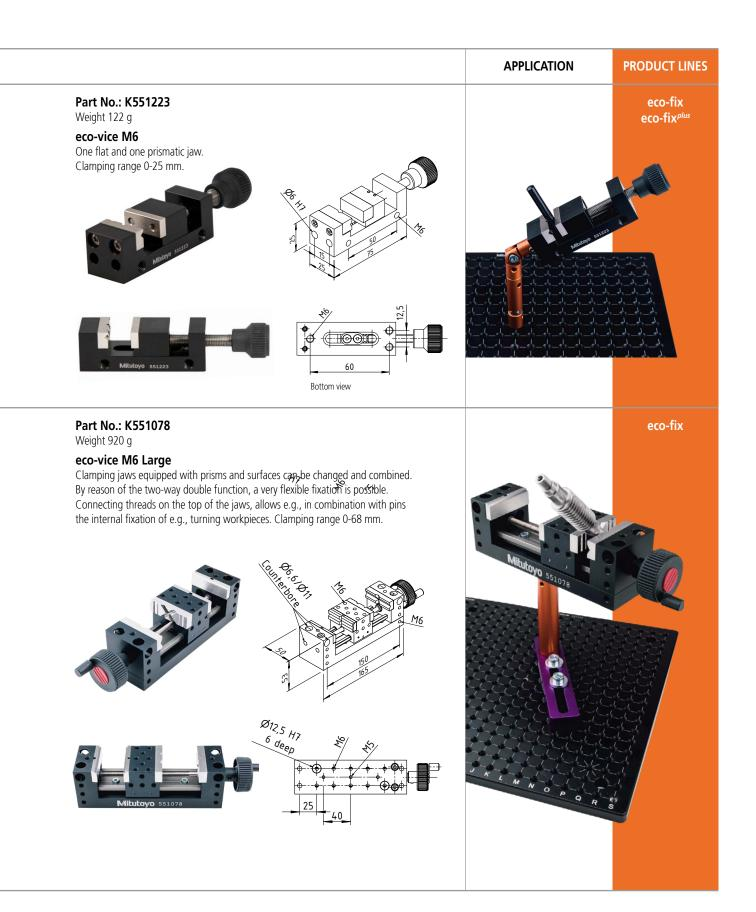


Clamping components

Spring clamps, vices, toggle clamps, magnetic clamps and accessories

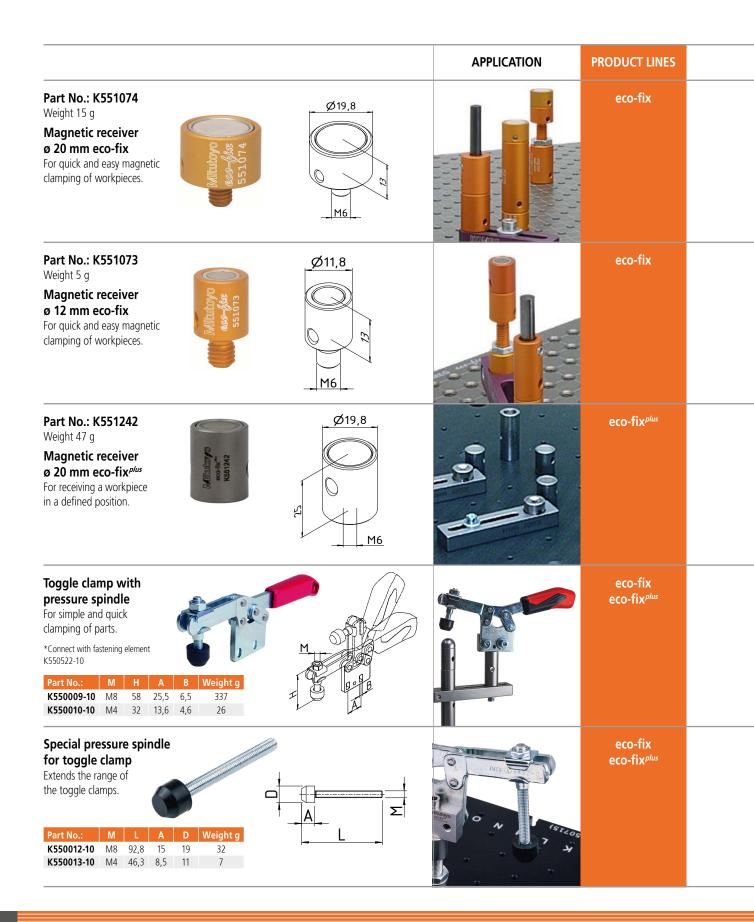


eco-fix · eco-fix plus





Clamping components



eco-fix · eco-fix plus





Clamping components

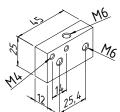
Part No.: K550522-10

Weight 95 g

Fastening element toggle clamps receiving prisms

For connecting the toggle clamps and mounting prisms.





APPLICATION



eco-fix eco-fix^{plus}

K550009-10 K550010-10 K550277-10 K550340 K550341 K550436

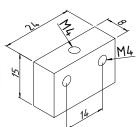
Part No.: K550424-10

Weight 20 g

Receiving cuboid, small

For fastening the toggle clamps with an M4 threaded connection.







eco-fix eco-fix

K550010-10 K550277-10

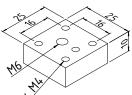
Part No.: K550356-10

Weight 43 g

Mounting plate 25

For holding the push rod clamps vertically and horizontally M4.







eco-fix eco-fix^{plus}

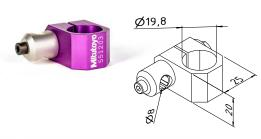
K550492-10

Part No.: K551203

Weight 60 g

Indicator holder for eco-fix ø 20 mm

Joint for connecting dial gauges and indicators.





eco-fix eco-fix^{plus}

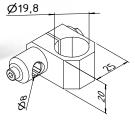
Part No.: K551204

Weight 60 g

Indicator holder for eco-fix ø 12 mm

Joint for connecting dial gauges and indicators.





eco-fix

Adapters

Combine components from different product lines

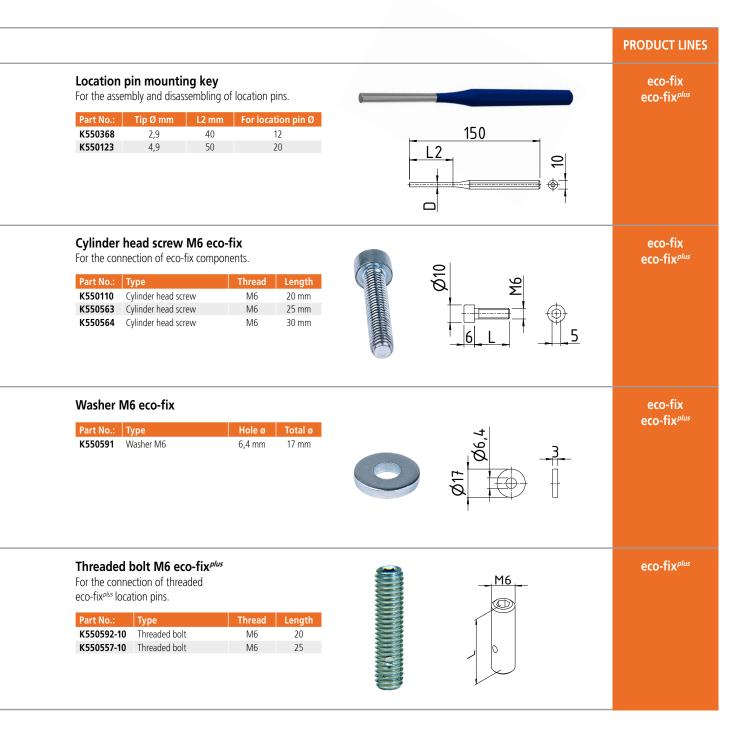
	APPLICATION	PRODUCT LINES
Part No.: K551153 Weight 20 g Adapting bolt for master ball For connecting master balls to eco-fix base plates.		master balls
Part No.: K551067 Weight 20 g Adaption eco-fix to repro-fix Ø 20 mm For connecting the Ø 20mm eco-fix location pins on repro-fix base plates or profiles, or for connecting Ø20mm eco-fix and repro-fix location pins.		repro-fix eco-fix eco-fix ^{plus}
Part No.: K551066 Weight 20 g Adaption eco-fix to repro-fix Ø 12 mm For connecting the Ø 12mm eco-fix location pins on repro-fix base plates or profiles, or for connecting Ø12mm eco-fix and Ø 20mm repro-fix location pins.		repro-fix eco-fix eco-fix ^{plus}
Part No.: K551211 Weight 15 g Adaption eco-fix to repro-fix Ø 12 mm For connecting eco-fix and repro-fix mini location pins.		repro-fix eco-fix eco-fix ^{plus}
Part No.: K551189 Weight 15 g Adaption eco-fix to opti-fix Ø 6 mm For connecting the eco-fix components to opti-fix components.	Mitutoyo aco-fits 551036	opti-fix eco-fix eco-fix ^{plus}
Part No.: K551065 Weight 30 g Adapting bolt M6 M8 For connecting eco-fix components to M8 threads.		eco-fix eco-fix ^{plus}



Screws and tools

PRODUCT LINES Part No.: K551288 eco-fix tool kit eco-fix eco-fix^{plus} Part name Tools K551050 Allen key 2 mm areen K551051 Allen key yellow 3 mm K551052 Allen key dark yellow 4 mm K551053 Allen key orange $5 \, \text{mm}$ K551054 double open-end spanner AF 10-17 Total qty. Allen keys for eco-fix, single items eco-fix eco-fixplus Part No.: Type K551050 Allen key green 2 mm **K551051** Allen key yellow 3 mm K551052 Allen key dark yellow 4 mm **K551053** Allen key orange 5 mm Allen key with T-handle for eco-fix eco-fix eco-fix rail Part No.: Type eco-fix^{plus} K550658 Allen key with T-handle Open-end spanners for eco-fix eco-fix eco-fix^{plus} Part No.: Type K550131 Open-end spanner AF 7 K550130 Open-end spanner AF 13 K550367 Open-end spanner AF 19 Double open-end spanner for eco-fix eco-fix eco-fixplus Part No.: Type K551054 Double Open-end spanner AF 10-17

eco-fix · eco-fix plus





Modular Fixturing Systems

Mitutoyo opti-fix

The modular clamping system opti-fix has been developed especially for optical coordinate measuring systems, but it also suits applications for microscopes and profile projectors.


Mitutoyo opti-fix guarantees safe part fixture during measurement and consequently, ensures a permanent error-free transfer of measured values. This functional configuration makes also serial measurements considerably easier.

To reduce disturbing reflections of lighting systems and ambient light to a minimum, all important construction elements are anodised in a matte black finish.

For the mounting of the basic elements onto the CMM table there are different fastening types available.

- Magnet clamp connection for exchangeable modules. The base blocks are fixed to the thread positions of the XY frame. Recommended for optical CMM use.
- Direct connection by means of vacuum clamping plates, independent from the existing connecting threads at the sides of XY stage.
- Connection by means of fastening brackets using the connecting threads at the sides of the XY stage. This method is recommended for microscopes and profile projectors.







The Mitutoyo vision system fixturing system opti-fix

The opti-fix system allows the quick and safe solution of very different tasks using only a few components. In case of measuring methods using reflected as well as transmitted light for measurement of cubic, rotationally symmetrical, and especially flat workpieces, the use of opti-fix is a practical solution. Furthermore, the spring clips and centering pins of different design which are integrated in the system allows also tactile measuring. Mitutoyo opti-fix offers the user a large number of possibilities for part fixing, from clamping tweezers for miniature test specimens to precision vices for large parts.


Mitutoyo opti-round

The innovative, "Mitutoyo opti-fix round" frame allows by its circular design an infinitely variable adjustment of 360° in horizontal level as well as in space and additionally, the "pin fixing" at the sides ensures a user-friendly access to the workpiece.

Mitutoyo opti-fix round has been developed especially for workpieces with an exceptional geometry which could not be placed functionally within the measuring volume by means of the existing standard methods.

The combination of the two system types Mitutoyo opti-fix and opti-round allows the user professional part clamping for the whole parts range which needs optical/tactile measuring methods. No more improvisation in the field of optical coordinate measuring systems.







Modular Fixturing Systems

Base components - base plates and profiles

Flexible mounting on a solid frame or base plates the key to successful fixturing. Mitutoyo offers a wide range of profiles, that can be customized on request.

COMPONENT TYPE MATERIAL eco-fix opti-fix base plates Hard-coated M6 threaded grid, 12,5mm grid pattern. Fully comaluminium patible to eco-fix components. opti-fix components can be combined by using adapter K551189. Glass insert 160 mm. Other sizes on request Available sizes Thickness Thread grid pattern spacing Thread 250 x 250 mm Hard-coated Clamping profile rail - Connector groove With front connector groove for construction of basic frames aluminium Dual dovetail for component connection. Available sizes Other sizes on request 100 mm 200 mm 240 mm 250 mm 310 mm 400 mm 500 mm Clamping profile rail - Solid front Hard-coated Solid front, for construction of basic frames aluminium Dual dovetail for component connection. Available sizes Other sizes on request. 100 mm 200 mm 250 mm 310 mm 400 mm 500 mm Circular clamping profile rail opti-round Hard-coated As base for build-up elements of opti-round type aluminium Dual dovetail for component connection. Inner Ø 190 mm 170 mm

The Mitutoyo vision system fixturing system opti-fix





Modular Fixturing Systems

Base components - connectors and fasteners

The already stable profile frames can be reinflorced by mounting corner connector elements. The frame can be fixed to the machine table by using several options for clamping.

Connector with connector grooves For rectangular connection of profile rails, respectively for reinforcement of profile connections. Hard-coated aluminium

Connector with dovetail connector

E.g., for front end connection to profile rails with connector groove. That way, rectangular connection of profiles with connector groove can be achieved, but also build-up components can be connected.



Hard-coated aluminium

Magnet holder Mag

For quick and easy mounting of opti-fix systems to the machine frames by magnets. Adjustable to the table dimension of the measuring devices. The magnet holder are recommended for the use with Optical-CMM.

Pin lengths	Block heights
20mm	27,5mm
25mm	41,5mm
35mm	



Hard-coated aluminium

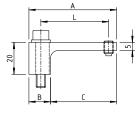
Other sizes on request.

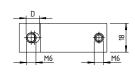
Fastening bracket

For mounting of basic profiles or frames on measuring devices.

The brackets are usually used with profile projectors and similar optical systems.







Clamping range		20,0 - 87,5 mm depending on model
Total length	Α	35,0 - 98,0 mm depending on model
Base length	В	13,5 - 62,0 mm depending on model
Free length	C	21,5 - 36,0 mm depending on model
Long hole	D	5,0 or 8,0 mm depending on model

Vacuum plate

For easy mounting of profiles or of the circular clamping profile directly on the glass plate of the measuring device.



The Mitutoyo vision system fixturing system opti-fix





Modular Fixturing Systems

Build-up components

In order to ensure the most flexible positioning of receiving and clamping components, a full range of build-up components is available.

COMPONENT TYPE

MATERIAL

Clamping blocks

For mounting of the positioning components such as e.g. receiver pins or pins to mount spring clamps on.

There are three different types:

Clamping block small
 Clamping block small rotatable
 Clamping block large
 (3 receiver positions)
 (7 receiver positions)

All three are available for straight profile frames and for opti-round





Hard-coated Aluminium

fixed

rotatable

Knuckle joint with dovetail

In connection with clamping fixture M4 K550853 for the construction of any angle.





Hard-coated aluminium

Telescope extension

In order to reach remote positions, the telescope extension can help to set up a spring clip far off the reach of the profile. This requires the use of a straight pin ø 6 mm for the telescope connection and a M4 pin to set up the spring clamp.



Hard-coated aluminium

M4 connectivity

A variety of components with one or more M4 thread holes, ensures the ability to set up e.g., a M4 threaded pin for a spring clip, wherever it is required.



Hard-coated aluminium

The Mitutoyo vision system fixturing system opti-fix





Modular Fixturing Systems

Positioning components

Positioning and stopper components are used for accurately defining the position and to reposition the part. These components come in a wide range of choice.

Toothed fixtures The teeth of these components allow to measure points on the part contour in transmitted light application, while providing a stable positioning. They are available in 40mm and 100mm length, in standard

Swivel receivers

Swivel receivers are usually used for 3-point positionng. They give away a maximum of the part contour while ensuring a stable repositioning.

Blade and round type available. ø 6 mm pin required.

and fine teeth versions and are clamped on the rail base.



Receiver components

These receiver components are to be mounted on the clamping blocks. The eccentric positioning of the receiving disc makes K550970 and K550972 easy to height adjust. Depending on the type they can be used to receive flat or round shaped parts.



Receiver pins

The receiver pins feature different tips. They are chosen depending on the part size and work as stopper components for locating and repositioning of the part.

Also available with a magnet insert at the tip for direct magnet clamping of the workpiece.



The Mitutoyo vision system fixturing system opti-fix





Modular Fixturing Systems

Clamping components

Repeatable fixturing relies on a secure clamping of the to be measured component. Therefore, a wide selection of clamping components is available. COMPONENT TYPE MATERIAL Spring clamps Available in different lengths and clamping angles. They can be set up on Ø 6 mm straight- or rectangular receiver pins. Clamping vises Different vises ensure flexible clamping of different part shapes. Hard-coated Aluminium

Tailstock clamping

Rotationally symmetric and other parts, are easily clamped by using tailstocks. Different tailstock centres are available to suit a multitude of part shapes.



Hard-coated Aluminium

Clamping tweezers with exchangable tips

For the clamping of small and smallest specimen. The tweezers can be mounted in e.g., rotatable and swivel receiver, tailstock, clamping blocks or articulated arm.

The use of different exchangeable tips allows extension of the clamping ranges at a reasonable price.



The Mitutoyo vision system fixturing system opti-fix





Kit opti-set Start



Part No.: K551056

Part No.	Qty.	Part name
Base Compon	ents	
K550838	1	Connector clamp. profile rail; L = 100 mm
K550854	1	Clamping profile rail without slot L = 250 mm
K550842	1	Connector with connector grooves
Build-up Com	ponents	
K550853	3	Clamping fixture (with thread M4)
Positioning Co	omponents	
K550845	2	Toothed fixture L = 40 mm
K550843	1	Toothed fixture L = 100 mm
Clamping Con	nponents	
K550978	1	Spring clip 30° short
K550980	1	Spring clip 30° long
K550979	1	Spring clip 15° short
K550891	3	Straight pin for holding-down devices L = 30 mm
Tools		
K551020	1	Allen key 1.5 mm
Total	16	

Smallest kit, consisting of 16 parts, for construction of a simple rail system with a length of 250 mm, for fixing parts with a simple part geometry.

Frame shape	Application
L-shaped frame 250 x 100mm	Clamping of parts on the machine glass

Required parts	Туре	Page
Attachment parts depending on the machine frame	Vacuum plate	139
	Magnetic frame clamps	140
	Frame clamping brackets	141



Kit opti-set Basic




Part No.: K551057


Part No.	Qty.	Part name
Base Compon	ents	
K550838	3	Connector clamp. profile rail; L = 100 mm
K550857	2	Clamping profile rail without slot L = 200 mm
Build-up Com	ponents	
K550853	4	Clamping fixture (with thread M4)
Positioning Co	omponents	
K550845	4	Toothed fixture L = 40 mm
Clamping Con	nponents	
K550978	2	Spring clip 30° short
K550980	2	Spring clip 30° long
K550979	2	Spring clip 15° short
K550981	2	Spring clip 15° long
K550891	4	Straight pin for holding-down devices L = 30 mm
Tools		
K551020	1	Allen key 1.5 mm
Total	26	

Kit, consisting of 26 parts, for construction of a basic frame with the dimensions of 200 mm x 100 mm, for fixing parts with complex part geometry.

Frame	Application
Rectangle shaped frame one cross-link 200 x 200 mm	Clamping of parts on the machine glass

Required parts	Туре	Page
Attachment parts depending on the machine frame	Vacuum plate	139
	Magnetic frame clamps	140
	Frame clamping brackets	141







Kit opti-set Rotation




Part No.: K551058

Part No.	Qty.	Part name			
Base Compon	Base Components				
K550854	2	Clamping profile rail; L = 250 mm			
K550859	2	Clamping profile rail; L = 200 mm			
K550842	4	Connector with connector grooves			
Build-up Com	ponents				
K550984	1	Clamping block GG			
K550985	2	Clamping block GK			
Positioning Co	omponents				
K550972	1	Prismatic eccentric receiver			
K551062	2	Shaft 6 mm x 100 mm			
K550303	2	Receiver pin stepped 100 mm			
Clamping Con	nponents				
K550879	1	Tailstock with centre			
K550986	1	Tailstock with spring-loaded centre			
K550994	2	Centring receiver			
K551018	1	Prism 120° compl. with spring clip			
Tools					
K551020	1	Allen key 1.5 mm			
K551021	1	Allen key 2 mm			
Total	23				

Kit, consisting of 23 parts, for construction of a basic frame with the dimensions of 250 mm x 200 mm, for fixing parts with rotationally symmetrical parts with and without centre holes.

Frame	Application
Rectangle shaped frame 250 x 200 mm	Clamping of rotationally symetric parts

Required parts	Туре	Page
Attachment parts depending on the machine frame	Vacuum plate	139
	Magnetic frame clamps	140
	Frame clamping brackets	141



Kit opti-set Advanced




Part No.: K551059

Part No.	Qty.	Part name
Base Compo	nents	
K550210	2	Clamping profile rail; L = 400 mm
K550836	3	Clamping profile rail; L = 250 mm
K550838	1	Clamping profile rail; L = 100 mm
K550842	6	Connector with connector grooves
Build-up Cor	nponents	
K550984	2	Clamping block GG
K550985	1	Clamping block GK
K550213	1	Clamping block GKD, rotatable
Positioning (Components	
K550858	1	Toothed fixture L = 100 mm
K550845	2	Toothed fixture L = 40 mm
K550970	1	Eccentric receiver
K550971	1	Prismatic receiver / locator
K550304	1	Receiver plane
K550301	3	Receiver pin stepped L = 60 mm
K550302	3	Receiver pin stepped L = 80 mm
K550303	3	Receiver pin stepped L = 100 mm
Clamping Co	mponents	
K551012	1	Spring-loaded clamping rod
K550978	3	Spring clip with bent tip, short L = 30°
K550979	3	Spring clip with bent tip, short L = 15°
K550980	3	Spring clip with bent tip, long L = 30°
K550981	3	Spring clip with bent tip, long L = 15°
K550323	2	Rectangular receiver pin L = 25 mm
K550990	3	Rectangular receiver pin L = 50 mm
Tools		
K551020	1	Allen key 1.5 mm
K551021	1	Allen key 2 mm
Total	51	

Kit, consisting of 51 parts, for construction of a basic frame with the dimensions of 400 mm x 250 mm, for fixing parts with complex part geometry.

Frame	Application
Rectangle shaped frame	Clamping of parts on the machine glass
400 x 250 mm	Clamping of e.g., flat parts above the glass

Required parts	Type	Page
Attachment parts	Vacuum plate	139
depending on the machine frame	Magnetic frame clamps	140
machine frame	Frame clamping brackets	141





Kit opti-set Professional



Very complex kit, consisting of 115 parts, for construction of a basic frame with the dimensions of 400 mm x 250 mm, for fixing parts with very complex part geometry. The fixing of parts with a rotational symmetrical part geometry can also be realized.

Frame	Application
	Clamping of parts on the machine glass
Rectangle shaped frame with two	Clamping of e.g., flat parts above the glass
intermediate cross-links 400 x 250 mm	Clamping of rotationally symetric parts
	Clamping parts of complex geometry

For mounting options, to fix the clamping system on the measuring machine, please check the table on page 139-141. To be ordered separately.


Required parts	Туре	Page
Attachment parts	Vacuum plate	139
depending on the	Magnetic frame clamps	140
machine frame	Frame clamping brackets	141

Part No.: K551060

Part No.	Qty.	Part name
Base Compone	ents	
K550210	2	Clamping profile rail; L = 400 mm
K550836	4	Clamping profile rail; L = 250 mm
K550842	8	Connector with connector grooves
K550838	2	Clamping profile rail; L = 100 mm
Build-up Comp	onents	
K550984	2	Clamping block GG
K550985	2	Clamping block GK
K550213	2	Clamping block GKD, rotatable
K550853	8	Clamping fixture (with thread M4)
K550840	2	Knuckle joint with dovetail
K550839	4	Telescope fixture slider
K550852	4	Telescope fixture end piece
K551016	1	Adaptor plate M4
Positioning Co	mponents	
K550165	3	Toothed fixture flat L = 40 mm
K550324	2	Toothed fixture flat L = 100 mm
K550845	1	Toothed fixture flat L = 40 mm
K551013	2	Toothed fixture flat with fine teeth L = 40 mm
K550970	2	Eccentric receiver
K550972	2	Prismatic eccentric receiver
K550971	2	Prismatic receiver / locator
K550304	1	Receiver plane
K550887	4	Straight pin 6 x 10 mm
K550888	4	Straight pin 6 x 20 mm
K550889	4	Straight pin 6 x 30 mm
K550890	4	Straight pin 6 x 40 mm
K550851	2	Swivel receiver with knife edge
K550847	2	Swivel receiver with straight pin



Part No.	Qty.	Part name
Clamping Components		
K550978	2	Spring clip with bent tip, short 30°
K550979	2	Spring clip with bent tip, short 15°
K550980	2	Spring clip with bent tip, long 30°
K550981	2	Spring clip with bent tip, long 15°
K550990	3	Rectangular receiver pin L = 50 mm
K550323	3	Rectangular receiver pin L = 25 mm
K550891	4	Straight pin for holding-down devices L = 30 mm
K551017	4	Straight pin for holding-down devices L = 12 mm
K551018	1	Prism 120° compl. with spring clip
K551014	1	Precision quick chuck 0-4 mm
K550301	3	Receiver pin stepped L = 60 mm
K550302	3	Receiver pin stepped L = 80 mm
K550303	3	Receiver pin stepped L = 100 mm
K551012	2	Spring-loaded clamping rod
K550879	1	Tailstock with centre
K550986	1	Tailstock with spring-loaded centre
Tools		
K551020	1	Allen key 1.5 mm
K551021	1	Allen key 2 mm
Total	115	





Kit opti-set Round






Part No.: K550298

Part No.	Qty.	Part name	
Base Components			
K550983	1	Circular clamping profile	
Build-up Com	ponents		
K550977	1	Clamping block RKD; small, rotatable	
K550969	1	Clamping block RK; small	
K550968	2	Clamping block RG; large	
Positioning Co	omponents		
K550302	3	Receiver pin 80 mm	
K550970	1	Eccentric receiver	
Clamping Con	nponents		
K550870	1	Spring clip 15° short	
K550849	1	Spring clip 15° long	
K550990	2	Rectangular receiver pin	
K551012	1	Spring-loaded clamping rod	
Adapters			
K550976	2	Adaptor plate	
Tools			
K551020	1	Allen key 1.5 mm	
K551021	1	Allen key 2 mm	
Total	18		

Kit consisting of 18 parts, with locating and clamping elements, incl. adaptor plates for adaptation to e.g., basic frame of the rail system Mitutoyo opti-fix.

Frame	Application
Circular frame Ø190 mm	Clamping of e.g., flat parts above the glass

Required parts	Туре	Page
Attachment parts	Vacuum plate	139
depending on the machine frame	Magnetic frame clamps	140
	Frame clamping brackets	141



eco-fix opti-kit S




Part No.: K551233

Part No.	Qty.	Part name
Base Compor	nents	
K551215	1	Base plate eco-fix/opti-fix for transmitted light measurement 250 mm x 250 mm
Build-up Com	nponents	
Columns		
K551024	2	Location pin ø 12 mm x 13 mm
K551025	2	Location pin ø 12 mm x 25 mm
K551026	2	Location pin ø 12 mm x 50 mm
K551041	1	Adjustable location pin ø 12 mm
K551042	6	Location pin ø 12 mm with bore 6 mm
Brackets		
K551035	2	Receiver bracket small
K551036	1	Receiver bracket large
Positioning C	Components	
K550302	2	Receiver pin stepped L = 80 mm
K550303	2	Receiver pin stepped L = 100 mm
K550971	1	Prismatic receiver / locator
K550972	1	Prismatic eccentric receiver
K550970	1	Eccentric receiver
K550889	1	Straight pin 6 x 30 mm
K550890	2	Straight pin ø 6 mm x 40mm
Clamping Co	mponents	
K550980	2	Spring clip large 30°
K550990	1	Rectangular receiver pin L = 50 mm
K550323	2	Rectangular receiver pin L = 25 mm
Adapters		
K551189	4	Adapter eco/opti-fix ø 6 mm
Screws and V	Vashers	
K550563	3	Cylinder head screw M6 x 25 mm
K550591	3	Washer ø 6.4 mm x ø 17 mm
Tools		
K551050	1	Allen key 2 mm
K551053	1	Allen key 5 mm
K551054	1	Double open-ended spanner 10-17
Total qty.	45	

Fast loading kit, consisting of 45 parts, with location pins for free set-up on the base plate. By means of adapters that can be mounted on the eco-fix location pins, opti-fix positioning and clamping components can be incorporated in the fixture. The glass centered base plate allows for transmitted light measurement.

Frame	Application
Square base plate with glass insert	Clamping of e.g., flat parts above the glass
250 x 250 mm	Clamping parts of complex geometry

For positioning on the stage glass of an optical CMM or similar. please prepare a repositioning angle from opti-fix parts.

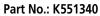






Kit opti-set 202 302





Part No.	Qty.	Part name			
Base Compon	ents frame				
K550834	1	Clamping profile rail 310 mm with groove			
K550835	2	Clamping profile rail 240 mm with groove			
K550838	2	Clamping profile rail 100 mm with groove			
K550842	2	Connector with connector grooves			
Build-up Com	ponents				
K550853	4	Clamping fixture with M4 thread			
Positioning Co	omponents				
K550165	2	Toothed fixture flat, L=40 mm			
K550845	3	Toothed fixture, 40x10x10 mm			
Clamping Con	mponents				
K550986	1	Tailstock with spring-loaded centre			
K550879	1	Tailstock with centre			
K550994	1	Centering Unit Opti-fix			
K550980	2	Spring clip with bent tip, A=30° L=33 mm			
K550981	2	Spring clip with bent tip, A=15° L=37 mm			
K550891	4	Straight pin 6 mm, M4 L=10 mm			
K551334	1	opti-vise M4 clamping range 0-14 mm			
Tools					
K551020	1	Allen key 1.5 mm			
Total	29				



Kit consisting of 29 parts, with part for building a profile angle with a second, freely positionable rail in X direction. Clamp rotationally symmetrical parts using the tailstock or clamp items directly on the glass of the machine. The toothed rails allow measurements with transmitted light.

The opti-fix vise is included for further clamping options.


Concepted to suit the 202 and 302 model frames of Mitutoyo optical CMM.


Frame	Application
e.g., C- shaped frame with two intermediate	Clamping of parts on the machine glass
cross-links 310 x 240 mm	Clamping of rotationally symetric parts

For the correct magnet holders to fix the kit to the machine frame, please check the table on page 140.

Required parts	Туре	Page
Attachment parts depending on the machine frame	Magnetic frame clamps	140







Kit opti-set 404





Part No.: K551341

Part No.	Qty.	Part name				
Base Components						
K550210	1	Clamping profile rail, L=400 mm				
K550991	1	Clamping profile rail 400 mm with groove				
K550836	2	Clamping profile rail 250 mm with groove				
K550842	4	Connector with connector grooves				
Build-up Com	ponents					
K550853	6	Clamping fixture with M4 thread				
K550890	2	Straight pin stopper ø 6 mm L = 40 mm				
Positioning Co	omponents					
K550165	4	Toothed fixture flat, L=40 mm				
K550858	2	Toothed fixture, 100x20x10 mm				
K550843	2	Toothed fixture, 100x20x10 mm				
K550845	4	Toothed fixture, 40x10x10 mm				
Clamping Con	nponents					
K550980	3	Spring clip with bent tip, A=30° L=33 mm				
K550981	3	Spring clip with bent tip, A=15° L=37 mm				
K550891	6	Straight pin 6 mm, M4 L=10 mm				
K550986	1	Tailstock with spring-loaded centre				
K550879	1	Tailstock with centre				
K550994	1	Centering Unit Opti-fix				
K551339	1	Prism 120° with spring clip and integrated holder K551338				
K551334	1	opti-vise M4 clamping range 0-14 mm				
K551010	1	Precision vice for in/outside clamping				
Tools						
K551020	1	Allen key 1,5 mm				
K551021	1	Allen key 2 mm				
Total	49					

Kit consisting of 49 parts, with part for building a profile angle with a second, freely positionable rail in X direction. Clamp rotationally symmetrical parts using the tailstock or clamp items directly on the glass of the machine. The toothed rails allow measurements with transmitted light.

The opti-fix vise is included for further clamping options.

Concepted to suit the 404 model frames of Mitutoyo optical CMM.

Frame	Application
e.g., L- shaped frame	Clamping of parts on the machine glass
with two intermediadte cross-links	Clamping of rotationally symetric parts
400 x 400 mm	Clamping with vises

For the correct magnet holders to fix the kit to the machine frame, please check the table on page 140.

Required parts	Туре	Page
Attachment parts depending on the machine frame	Magnetic frame clamps	140









Base components

Base plates, profiles and other base components

Part No.: K551215

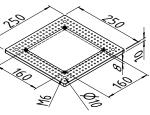
Base plate eco- and opti-fix for contour illumination

BASE PLATES AND PROFILES

250 mm x 250 mm

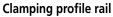
Made of hard-anodised aluminium, with connecting thread M6, grid distance 12.5 mm, contour illumination glass.







opti-fix



With front connector groove for construction of basic frames Further lengths available on demand.

Part No.:	L mm	weight g
K550838	100	45
K550859	200	85
K550835	240	105
K550836	250	110
K551208	310	125
K550991	400	190
K550920	500	230





opti-fix

Clamping profile rail

Solid front, for construction of basic frames Further lengths available on demand.

Part No.:	L mm	weight g
K550861	100	45
K550857	200	110
K550854	250	165
K550834	310	125
K550210	400	205
K550992	500	220





opti-fix

opti-fix

CONNECTORS, OPTI-ROUND AND VACUUM FRAME-CLAMP **PRODUCT LINES APPLICATION** Part No.: K550842 opti-fix **Connector with connector grooves** 20 mm x 20 mm For rectangular connection of profile rails, respectively for reinforcement of profile connections. Part No.: K550841 opti-fix Connector with dovetail connector 20 mm x 20 mm E.g., for front connection to profile rails with connector groove. opti-round opti-fix Part No.: K550983 **Basic circular clamping** profile opti-round As base for receiving elements of "opti-round" type. Ø190 Ø170 Ø8 150 x 150 Part No.: K550975 opti-fix Vacuum plate 60 mm x 60 mm For easy mounting of profiles or of the circular clamping profile directly on the glass plate of the measuring device. Recommended minimum quantity 2pcs.



Base components

Base plates, profiles and other base components



PRODUCT LINES

opti-fix

opti-fix

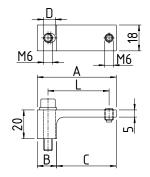
FRAME CLAMPING-BRACKETS

WIL CLAIM ING DIVACKETS

Fastening brackets

For mounting of basic profiles or frames on measuring devices.







APPLICATION

Delivered with M6 screw

In case of application in t-groove, use K551352

Part No.:	Clampimg range		Total length		Base length	Free length	Long hole	Long hole
	L min.	L max.	Α	В	С	D	С	D
K550886	20,5	22,5	35,0	13,5	21,5	5,0	21,5	5,0
K550860	23,5	26,5	39,0	13,5	25,5	5,0	25,5	5,0
K550185	33,5	35,5	48,0	13,5	34,5	5,0	34,5	5,0
K550881	37,0	39,0	52,0	14,0	38,0	5,0	38,0	5,0
K550882	40,5	42,5	55,0	14,0	41,0	5,0	41,0	5,0
K550884	44,5	49,5	60,0	14,5	45,5	8,0	45,5	8,0
K550883	62,5	67,5	78,0	42,0	36,0	8,0	36,0	8,0
K550885	82,5	87,5	98,0	62,0	36,0	8,0	36,0	8,0

Application of fastening brackets according to model.

Model	XY stage	Part No.:	qty.	Part No.:	qty.	Part No.:	qty.
		Bracket X		Bracket Y		T-groove nut	
PV-5110	200x100mm	K550886	2	K550886	1		
PJ-Plus PJ-A 3000	100x100mm			K550185	3	K550963	3
PJ-A 3000	150x50mm	K550886	2	K550886	1	K550963	2
PJ-Plus	200x100mm	K550881	2	K550860	1		
PJ-A 3000	200x100mm	K550886	2	K550886	1		
PJ H30A	100x100mm			K550886	3	K550963	3
PJ H30A	200x100mm	K550886	2	K550886	1		
PJ H30A	200x170mm	K550884	2	K550185	1		
PJ H30A	300x170mm	K550884	2	K550185	1		
QS-L2010	200x100mm	K550881	2	K550860	1		
QS-L3017	300x170mm	K550884	2	K550185	1		
QS-L4020	400x200mm	K550881	2	K550185	1		
QI-AB1010	100x100mm	K550860	2	K550860	1		
QI-AB2010	200x100mm	K550881	2	K550860	1		
QI-AB2017	200x170mm	K550881	2	K550860	1		
QI-AB3017	300x170mm	K550884	2	K550185	1		
QI-AB4020	400x200mm	K550881	2	K550185	1		
QI-C2010D	200x100mm	K550881	2	K550860	1		
QI-C2017D	200x170mm	K550884	2	K550185	1		
QI-C3017D	300x170mm	K550884	2	K550185	1		



Build-up components

CLAMPING BLOCKS FOR STRAIGHT FRAME PROFILES

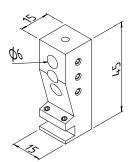
Build-up Components for the attachments of receiver pins and threaded pins

threaded pins

Part No.: K550985 Clamping block small Straight frame

15 mm x 15 mm x 45 mm For receiving of the system components such as e.g. receiver pin or eccentric receiver.





APPLICATION PRODUCT LINES

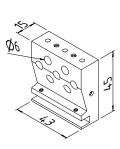
opti-fix

Part No.: K550984 Clamping block large

Straight frame 45 mm x 15 mm x 4

45 mm x 15 mm x 45 mm For receiving of the system components such as e.g. receiver pin or eccentric receiver.







opti-fix

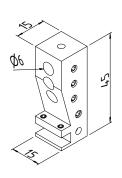
Part No.: K550213

Clamping block small rotatable

Straight frame

15 mm x 15 mm x 45 mm For receiving of the system components such as e.g. receiver pin or eccentric receiver Base rotatable for e.g., diagonal positioning.





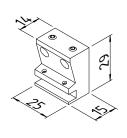


opti-fix

Part No.: K551338 Clamping block for prism 120° K551018

15 mm x 20 mm x 25 mm For attachment to base frame.







opti-fix

opti-fix

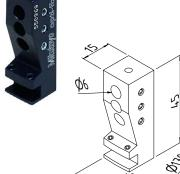
CLAMPING BLOCKS FOR OPTI-ROUND

Part No.: K550969 Clamping block small

opti-round

15 mm x 15 mm x 45 mm For receiving of the system components such as e.g. receiver pin or eccentric receiver.





APPLICATION



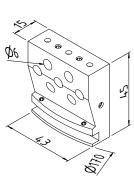
PRODUCT LINES

opti-fix

Part No.: K550968 Clamping block large opti-round

45 mm x 15 mm x 45 mm For receiving of the system components such as e.g. receiver pin or eccentric receiver.





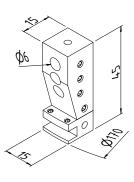


Part No.: K550977 Clamping block small rotatable

opti-round

15 mm x 15 mm x 45 mm For receiving of the system components such as e.g. receiver pin or eccentric receiver. Base rotatable for e.g., diagonal positioning.









Build-up components

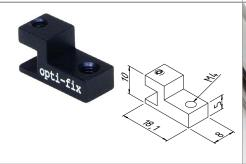
Build-up Components for the attachments of receiver pins and threaded pins

threaded pins BUILD-UP COMPONENTS FOR THE ATTACHMENTS

Part No.: K550853 Clamping fixture with M4 thread

OF RECEIVER PINS AND THREADED PINS

18 mm x 8 mm x 10 mm For receiving of e.g., spring clip or location pin. Can be also used as locating element.

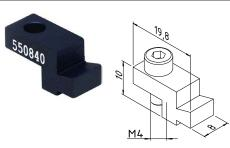


PRODUCT LINES

opti-fix

Part No.: K550840 Knuckle joint with dovetail

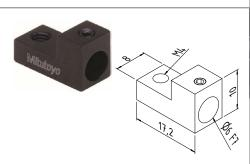
18 mm x 8 mm x 10 mm In connection with clamping fixture **K550853** for the construction of any angle.



opti-fix

Part No.: K550839 Telescope fixture slider

17 mm x 8 mm x 10 mm In connection with end piece K550852 and straight pin ø 6 mm forpositioning of e.g., spring clip or location pin.






APPLICATION

opti-fix

Part No.: K550852 Telescope fixture end piece

22 mm x 8 mm x 10 mm In connection with slider **K550839** and straight pin Ø 6 mm for positioning of e.g., spring clip or location pin.





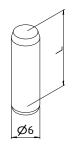
opti-fix

Straight pin ø 6 mm

As connecting element for telescope fixture.

Part No.:	Lmm
K550887	10
K550888	20
K550889	30
K550890	40







opti-fix

BUILD-UP COMPONENTS FOR THE ATTACHMENTS PRODUCT LINES APPLICATION OF RECEIVER PINS AND THREADED PINS Part No.: K551183 opti-fix Holder 90° 22 mm x 15 mm x 15 mm e.g., for attaching a spring clip directly to a workpiece support. Part No.: K551083 opti-fix Clamping knuckle For creating of free angles, e.g., with the spring loaded clamping rod K551012. Part No.: K551016 opti-fix M4 **Holder for** spring clip 1x M4 25 mm x 20 mm x 10 mm Receiving block for receiving of e.g., spring clip or other elements with M4 thread. M4 connectivity Part No.: K550850 opti-fix **Holder for** spring clip 3x M4 42 mm x 22 mm x 10 mm Receiving block for receiving of e.g., spring clip or other elements with M4 thread. M4 connectivity Part No.: K551333 opti-fix **Articulated stand** Directly mount M4 components or use mounting bracket K551044 to mount M6 eco-fix components.



Positioning components

Toothed fixtures, pins and other positioning components

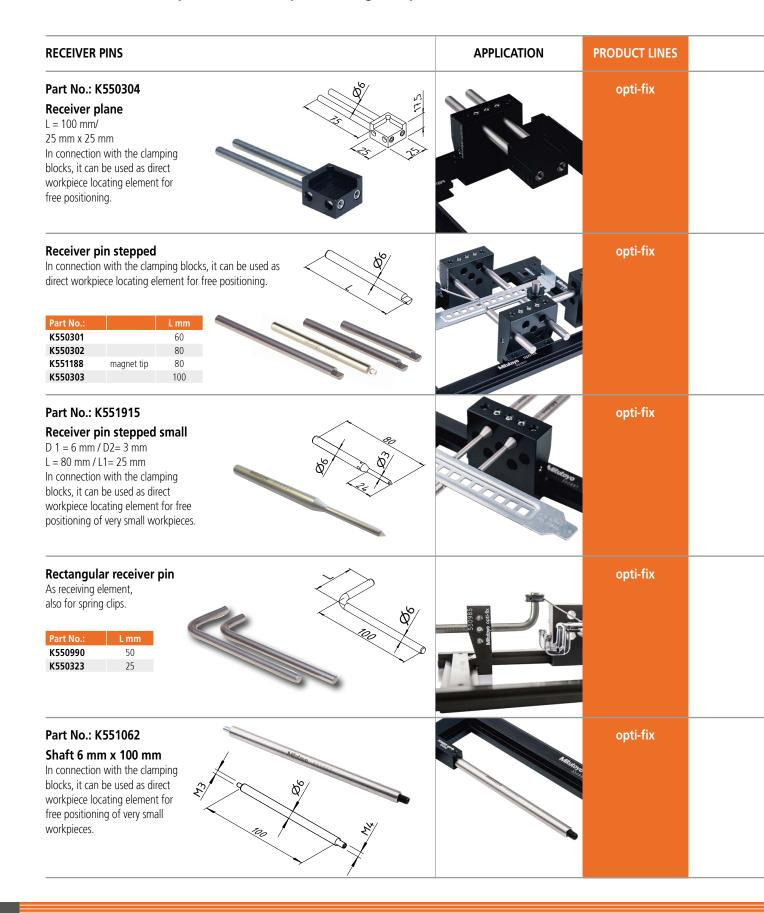






Positioning components

Toothed fixtures, pins and other positioning components



Clamping components

Spring clamps, vices, etc.

PRODUCT LINES SPRING CLAMPS, SPRING CLAMP PINS, PRISMS **APPLICATION** Spring clip with bent tip opti-fix ФР For clamping of workpieces. Part No.: L mm K550978 30° 19 K550979 15° 20 K550980 30° K550981 15° 37 M4 Straight pin ø 6 mm opti-fix With M4 thread, as receiving element for spring clips. K550891 K551017 12 M4 connectivity opti-fix Part No.: K551012 **Spring-loaded** clamping rod ø 6 mm x 93 mm For pressing specimens against e.g., locating element. Part No.: K551018 opti-fix Prism 120° compl. with spring clip 20 mm x 25 mm For attachment to e.g., articulated arms or clamping blocks, for receiving of specimens ranging from \emptyset 2 mm to \emptyset 25 mm. Part No.: K551339 Prism 120° compl. with spring clip and holder K551338 20 mm x 25 mm For attachment to e.g., articulated arms or clamping blocks, for receiving of specimens ranging from ø 2 mm to ø 25 mm.



Clamping components

Spring clamps, vices, etc.


PRODUCT LINES CHUCK, VISES AND OTHER COMPONENTS APPLICATION Part No.: K551014 opti-fix **Precision quick chuck** Extension of the Clamp. range: 0 - 4 mm clamping range Total length: 47 mm can be realized by With M4 receiving thread, exchange of the guiding columns for mounting of e.g., adaptor Application configuration: K551014 Chuck K551016 or other elements with K551011 Ratchet spanner M4 connecting thread. K550422-10 Pin connector Ø28 6mm Part No.: K551011 opti-fix Ratchet spanner Tip height: 15 mm Circular positioning For receiving of e.g., clamping tweezers, miniature precision chucks and all clamping elements Ratchet grid: 24 x 15° with receiving diameter 6 mm. Part No.: K551010 opti-fix Precision vice for inside and outside clamping One flat and one prismatic jaw. Clamping range 0 - 15 mm. Part No.: K551334 opti-fix eco-fix Weight 80 eco-opti-vice M4 One flat and one prismatic jaw. Clamping range 0-14 mm. Connect with Further vices on page 105 M4 straight pin K550891 K551017 Part No.: K550707 opti-fix Clamping unit small Clamp. range: 0 mm - 25 mm With M4 connecting thread, for mounting to e.g., articulated arm or M4 adaptor (551016) M4 connectivity

TAILSTOCKS AND ACCESSORIES		APPLICATION	PRODUCT LINES
Part No.: K550879 Tailstock with centre Tip height: 20 mm Adjust. range: 16 mm For receiving of specimens between the tips.	20 0 0 0 0 0 0 0 0 0 0 0 0 0 0 0 0 0 0	Millutoyo opti-fix	opti-fix
Part No.: K550333 Tailstock centre stepped for tailstock (K550879) Tip: Ø 6 mm The step at the tip makes length scanning easier, especially in case of the transmitted light method.	36		opti-fix
Part No.: K550986 Tailstock with spring-loaded centre Tip height: 20 mm Stroke: 8 mm In combination with part No. 550879 for easy and quick receiving of the specimens between the tips.	20 0 0 0 0 0 0 0 0 0 0 0 0 0 0 0 0 0 0		opti-fix
Part No.: K550334 Tailstock centre stepped for tailstock with spring-loaded centre (K550986) Tip: Ø 10 mm The step at the tip makes length scanning easier, especially in case of the transmitted light method.		S50875	opti-fix
Part No.: K550994 Centering unit For centering of parts without centre hole.	2 2 2 2 2 2 2 2 2 2 2 2 2 2 2 2 2 2 2 2		opti-fix



Clamping components

Spring clamps, vices, etc.



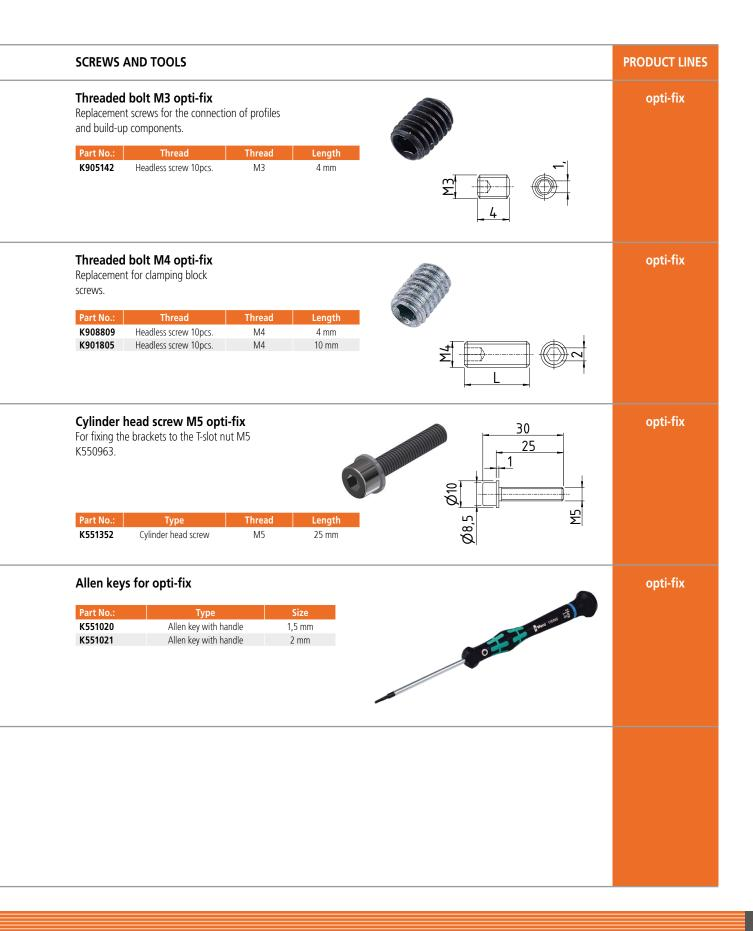
APPLICATION PRODUCT LINES EXCHANGABLE TWEEZER TIPS Pair of exchangeable prismatic opti-fix tips for clamping tweezers Part No.: Clamping range Weight g K550999 ø 0,5 mm - ø 2 mm K551003 ø 2 mm - ø 3 mm 5 K551004 ø 3 mm - ø 4 mm For clamping of small K551005 ø 4 mm - ø 5 mm and smallest rotationally K551006 ø 5 mm - ø 6 mm symmetrical specimens Part No.: K550998 opti-fix Pair of exchangeable prismatic tips for clamping tweezers Clamping range: ø 4 mm - ø 5 mm 90° clamping angle. For clamping of small and smallest rotationally symmetrical specimens





Adapters, tools, and accessories







Whatever your challenges are, Mitutoyo supports you from start to finish.

Mitutoyo is not only a manufacturer of top quality measuring products but one that also offers qualified support for the lifetime of the equipment, backed up by comprehensive services that ensure your staff can make the very best use of the investment.

Apart from the basics of calibration and repair, Mitutoyo offers product and metrology training, as well as IT support for the sophisticated software used in modern measuring technology. We can also design, build, test and deliver bespoke measuring solutions and even, if deemed cost-effective, take your critical measurement challenges in-house on a sub-contract basis.



Find additional product literature and our product catalogue

www.mitutoyo.eu

Note: Product illustrations are without obligation. Product descriptions, in particular any and all technical specifications, are only binding when explicitly agreed upon.

MITUTOYO and MiCAT are either registered trademarks or trademarks of Mitutoyo Corp. in Japan and/or other countries/regions. Other product, company and brand names mentioned herein are for identification purposes only and may be the trademarks of their respective holders.



Mitutoyo Europe GmbH

Borsigstraße 8-10 41469 Neuss Tel. +49 (0) 2137-102-0

info@mitutoyo.eu www.mitutoyo.eu